Floor plans of residential properties in the development

發展項目的住宅物業的樓面平面圖

Notes

- There are architectural features, metal grilles and/or exposed pipes on external walls of some of the floors. For details, please refer to the latest approved building plans.
- Common pipes exposed and/or enclosed in cladding are located at/ adjacent to balcony and/or flat roof and/or utility platform and/or air-conditioner platform and/or external wall of some residential units.
 For details, please refer to the latest approved building plans and/or approved drainage plans.
- There are ceiling bulkheads and/or sunken slabs of above units at some residential properties for the air-conditioning system and/or M&E services.
- There are pipes exposed at some stores and toilets.
- There are pipes located at the upper part of some utility platforms.
- Balconies and utility platforms are non-enclosed areas.

備註

- 部分樓層外牆範圍設有建築裝飾,金屬格柵及/或外露喉管,詳細資料請參考最新批准的建築圖則。
- 部分住宅物業的露台及/或工作平台及/或空調機平台及/或外牆上/附近設有外露及/或外牆裝飾板內藏之公用喉管,詳細資料請參考最新批准的建築圖則及/或排水設施圖。
- 部分住宅物業天花有跌級樓板(用以安裝樓上單位之機電設備)及假天花內裝置空調喉管及/或其他機電設備。
- 部分儲物房及洗手間設有外露喉管。
- 部分工作平台上方裝有喉管。
- 露台及工作平台為不可封閉的地方。

Legend for floor plan 平面圖圖例

A/C = Air Conditioner Platform 空調機平台

A/C Above = Air Conditioner Platform Above 上層空調機平台

AF = Architectural Feature 建築裝飾

AF Above = Architectural Feature Above 上層建築裝飾

Bal = Balcony 露台

Bal Above = Balcony Above 上層露台

Bal Below = Balcony Below 下層露台

Bath = Bathroom 浴室

BL Above = Building Line Above 上層建築

BW = Bay Window 窗台

BW Above = Bay Window Above 上層窗台

Bedroom = Bedroom 睡房

Canopy Below = Canopy Below 下層簷篷

CABD Room = Communal Aerial Broadcast Distribution Room 公共天線系統房

Counter Top = Counter Top 檯面

 $D = Down \top$

Dining = Dining Room 飯廳

Dog House = Mechanical & Electrical Services Duct connecting to the Floor Below 連接下層的機電設施管道

ELV = Extra Low Voltage Duct / Cabinet 低電壓管道/箱

EMR = Electricity Meter Room 電錶房

Exhaust Fan Room = Exhaust Fan Room 抽氣扇機房

FH = Fire Hydrant 消防栓

Flat Roof = Flat Roof 平台

Flushing Pump Room = Flushing Water Pump Room 沖廁水泵房

HR = Hose Reel 消防喉轆

Kitchen = Kitchen 廚房

Lift = Lift 升降機

Lobby = Lift Lobby 升降機大堂

Lift Machine Room = Lift Machine Room 升降機機房

Living = Living Room 客廳

Master Bedroom = Master Bedroom 主人睡房

PD = Pipe Duct 管道槽

Pipe Duct Room = Pipe Duct Room 管道槽房

Platform = Platform 平台

Potable Pump Room = Potable Water Pump Room 食用水泵房

Refuse = Refuse Storage / Material Recovery Room 垃圾及物料回收房

Roof = Roof 天台

Sink = Sink 洗滌盆

Store = Store 儲物房

Study = Study Room 書房

Tel = Telephone Duct 電話線槽

Top of BW = Top of Bay Window 下層窗台頂

 $U = Up \perp$

UP = Utility Platform 工作平台

UP Above = Utility Platform Above 上層工作平台

Vent = Vent Duct 通風槽

Void = Void 中空

Tower 1 第一座 ^{2/F} _{2樓}

- LILAN	Unit 單位									
Description 描述	A	В	С	D	E	F	G	Н		
Floor-to-floor height (refer to the height between the top surface of the structural slab of a floor and the top surface of the structural slab of its immediate upper floor) of each residential property 每個住宅物業的層與層之間的高度(指該樓層之石屎地台面與上一層石屎地台面之高度距離)	2.90m (米)									
The thickness of the floor slabs (excluding plaster) of each residential property 每個住宅物業的樓板的厚度(不包括灰泥)	135mm(毫米) 150mm(毫米) 185mm(毫米)	125mm(毫米) 135mm(毫米) 150mm(毫米) 185mm(毫米)	125mm(毫米) 135mm(毫米) 150mm(毫米) 185mm(毫米)	135mm(毫米) 150mm(毫米) 185mm(毫米) 225mm(毫米)	135mm(毫米) 150mm(毫米) 185mm(毫米) 225mm(毫米)	125mm(毫米) 135mm(毫米) 150mm(毫米) 185mm(毫米)	125mm(毫米) 135mm(毫米) 150mm(毫米) 185mm(毫米)	135mm(毫米) 150mm(毫米) 185mm(毫米)		

Note:

- 1. The internal areas of the residential properties on the upper floors will generally be slightly larger than those on the lower floors because of the reducing thickness of the structural walls on the upper floors.
- 2. The dimensions in the floor plans are all structural dimensions in millimetre.

備註:

- 1. 因住宅物業的較高樓層的結構牆的厚度遞減,較高樓層的內部面積,一般比較低樓層的內部面積稍大。
- 2. 平面圖之尺規所列數字為以毫米標示之建築結構尺寸。

LEGEND 圖例

A/C = Air Conditioner Platform 空調機平台

A/C Above = Air Conditioner Platform Above 上層空調機平台

AF = Architectural Feature 建築裝飾

AF Above = Architectural Feature Above 上層建築裝飾

Bal = Balcony 露台

Bal Above = Balcony Above 上層露台

Bal Below = Balcony Below 下層露台

Bath = Bathroom 浴室

BL Above = Building Line Above 上層建築

BW = Bay Window 窗台

BW Above = Bay Window Above 上層窗台

Bedroom = Bedroom 睡房

Canopy Below = Canopy Below 下層簷篷

CABD Room = Communal Aerial Broadcast Distribution Room 公共天線系統房

Counter Top = Counter Top 檯面

 $D = Down \top$

Dining = Dining Room 飯廳

Dog House = Mechanical & Electrical Services Duct connecting to the Floor Below 連接下層的機電設施管道

ELV = Extra Low Voltage Duct / Cabinet 低電壓管道/箱

EMR = Electricity Meter Room 電錶房

Exhaust Fan Room = Exhaust Fan Room 抽氣扇機房

FH = Fire Hydrant 消防栓

Flat Roof = Flat Roof 平台

Flushing Pump Room = Flushing Water Pump Room 沖廁水泵房

HR = Hose Reel 消防喉轆

Kitchen = Kitchen 廚房

Lift = Lift 升降機

Lobby = Lift Lobby 升降機大堂

Lift Machine Room = Lift Machine Room 升降機機房

Living = Living Room 客廳

Master Bedroom = Master Bedroom 主人睡房

PD = Pipe Duct 管道槽

Pipe Duct Room = Pipe Duct Room 管道槽房

Platform = Platform 平台

Potable Pump Room = Potable Water Pump Room 食用水泵房

Refuse = Refuse Storage / Material Recovery Room 垃圾及物料回收房

Roof = Roof 天台

Sink = Sink 洗滌盆

Store = Store 儲物房

Study = Study Room 書房

Tel = Telephone Duct 電話線槽

Top of BW = Top of Bay Window 下層窗台頂

 $U = Up \perp$

UP = Utility Platform 工作平台

UP Above = Utility Platform Above 上層工作平台

Vent = Vent Duct 通風槽

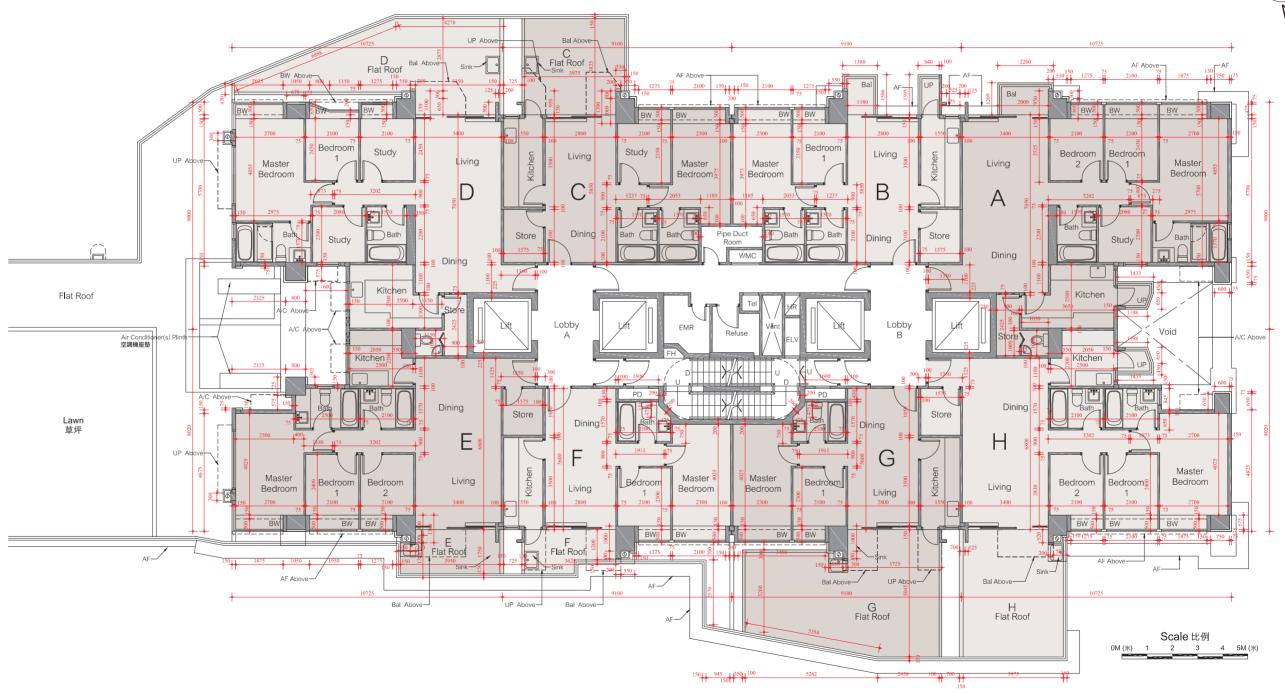
Void = Void 中空

Floor plans of residential properties in the development

發展項目的住宅物業的樓面平面圖

Tower 1 第一座 2/F 2樓





Tower 1 第一座 3/F-20/F (4/F, 13/F & 14/F are omitted) 3樓-20樓 (不設4樓、13樓及14樓)

- IIIAB	Unit 單位									
Description 描述	A	В	С	D	E	F	G	Н		
Floor-to-floor height (refer to the height between the top surface of the structural slab of a floor and the top surface of the structural slab of its immediate upper floor) of each residential property 每個住宅物業的層與層之間的高度(指該樓層之石屎地台面與上一層石屎地台面之高度距離)		2.90m (米)								
The thickness of the floor slabs (excluding plaster) of each residential property 每個住宅物業的樓板的厚度(不包括灰泥)	135mm(毫米) 150mm(毫米) 185mm(毫米)	125mm(毫米) 135mm(毫米) 150mm(毫米) 185mm(毫米)	125mm(毫米) 135mm(毫米) 150mm(毫米) 185mm(毫米)	135mm(毫米) 150mm(毫米) 185mm(毫米) 225mm(毫米)	135mm(毫米) 150mm(毫米) 185mm(毫米) 225mm(毫米)	125mm(毫米) 135mm(毫米) 150mm(毫米) 185mm(毫米)	125mm(毫米) 135mm(毫米) 150mm(毫米) 185mm(毫米)	135mm(毫米) 150mm(毫米) 185mm(毫米)		

Note:

- 1. The internal areas of the residential properties on the upper floors will generally be slightly larger than those on the lower floors because of the reducing thickness of the structural walls on the upper floors.
- 2. The dimensions in the floor plans are all structural dimensions in millimetre.

備註:

- 1. 因住宅物業的較高樓層的結構牆的厚度遞減,較高樓層的內部面積,一般比較低 樓層的內部面積稍大。
- 2. 平面圖之尺規所列數字為以毫米標示之建築結構尺寸。

LEGEND 圖例

A/C = Air Conditioner Platform 空調機平台

A/C Above = Air Conditioner Platform Above 上層空調機平台

AF = Architectural Feature 建築裝飾

AF Above = Architectural Feature Above 上層建築裝飾

Bal = Balcony 露台

Bal Above = Balcony Above 上層露台

Bal Below = Balcony Below 下層露台

Bath = Bathroom 浴室

BL Above = Building Line Above 上層建築

BW = Bay Window 窗台

BW Above = Bay Window Above 上層窗台

Bedroom = Bedroom 睡房

Canopy Below = Canopy Below 下層簷篷

CABD Room = Communal Aerial Broadcast Distribution Room 公共天線系統房

Counter Top = Counter Top 檯面

 $D = Down \top$

Dining = Dining Room 飯廳

Dog House = Mechanical & Electrical Services Duct connecting to the Floor Below 連接下層的機電設施管道

ELV = Extra Low Voltage Duct / Cabinet 低電壓管道/箱

EMR = Electricity Meter Room 電錶房

Exhaust Fan Room = Exhaust Fan Room 抽氣扇機房

FH = Fire Hydrant 消防栓

Flat Roof = Flat Roof 平台

Flushing Pump Room = Flushing Water Pump Room 沖廁水泵房

HR = Hose Reel 消防喉轆 Kitchen = Kitchen 廚房

Lift = Lift 升降機

Lobby = Lift Lobby 升降機大堂

Lift Machine Room = Lift Machine Room 升降機機房

Living = Living Room 客廳

Master Bedroom = Master Bedroom 主人睡房

PD = Pipe Duct 管道槽

Pipe Duct Room = Pipe Duct Room 管道槽房

Platform = Platform 平台

Potable Pump Room = Potable Water Pump Room 食用水泵房

Refuse = Refuse Storage / Material Recovery Room 垃圾及物料回收房

Roof = Roof 天台

Sink = Sink 洗滌盆

Store = Store 儲物房

Study = Study Room 書房

Tel = Telephone Duct 電話線槽

Top of BW = Top of Bay Window 下層窗台頂

 $U = Up \perp$

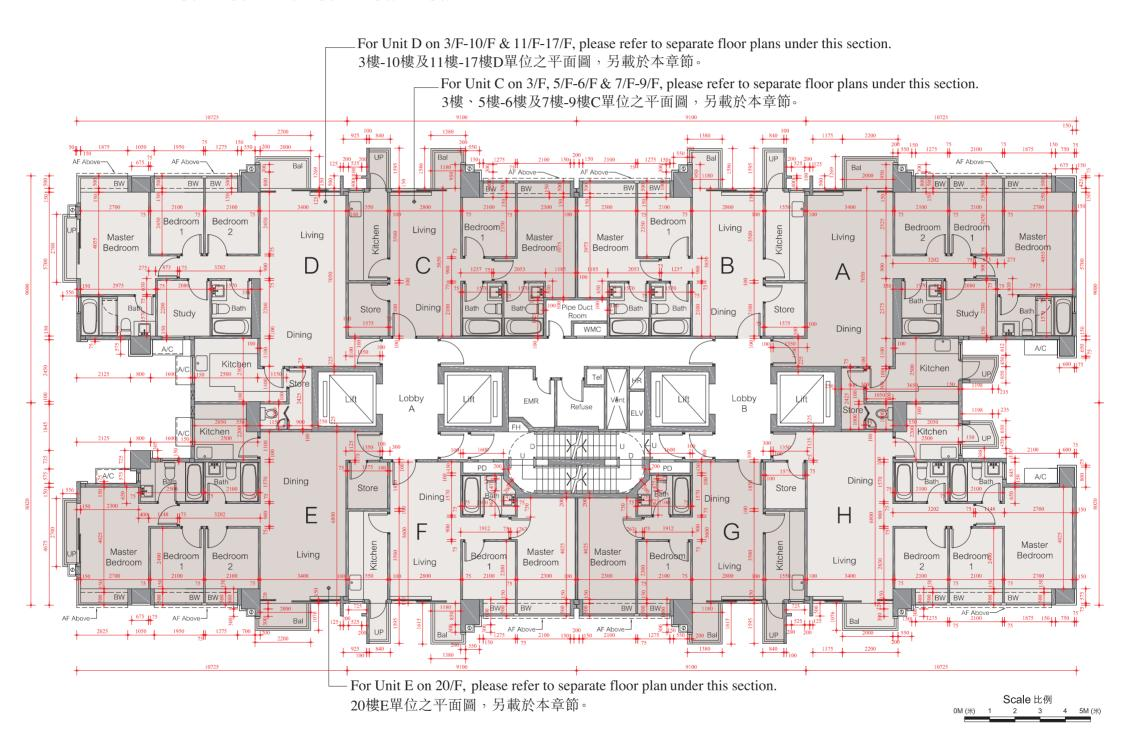
UP = Utility Platform 工作平台

UP Above = Utility Platform Above 上層工作平台

Vent = Vent Duct 通風槽

Void = Void 中空

Tower 1 第一座 3/F-20/F (4/F, 13/F & 14/F are omitted) 3樓-20樓 (不設4樓、13樓及14樓)





Tower 1 第一座 3/F Unit C, 5/F-6/F Unit C & 7/F-9/F Unit C (4/F is omitted) 3樓C單位,5樓-6樓C單位及7樓-9樓C單位 (不設4樓)

Note:

- 1. The internal areas of the residential properties on the upper floors will generally be slightly larger than those on the lower floors because of the reducing thickness of the structural walls on the upper floors.
- 2. The dimensions in the floor plans are all structural dimensions in millimetre.

備註:

- 1. 因住宅物業的較高樓層的結構牆的厚度遞減,較高樓層的內部面積,一般比較低樓層的內部面積稍大。
- 2. 平面圖之尺規所列數字為以毫米標示之建築結構尺寸。

LEGEND 圖例

A/C = Air Conditioner Platform 空調機平台

A/C Above = Air Conditioner Platform Above 上層空調機平台

AF = Architectural Feature 建築裝飾

AF Above = Architectural Feature Above 上層建築裝飾

Bal = Balcony 露台

Bal Above = Balcony Above 上層露台

Bal Below = Balcony Below 下層露台

Bath = Bathroom 浴室

BL Above = Building Line Above 上層建築

BW = Bay Window 窗台

BW Above = Bay Window Above 上層窗台

Bedroom = Bedroom 睡房

Canopy Below = Canopy Below 下層簷篷

CABD Room = Communal Aerial Broadcast Distribution Room 公共天線系統房

Counter Top = Counter Top 檯面

 $D = Down \top$

Dining = Dining Room 飯廳

Dog House = Mechanical & Electrical Services Duct connecting to the Floor Below 連接下層的機電設施管道

ELV = Extra Low Voltage Duct / Cabinet 低電壓管道/箱

EMR = Electricity Meter Room 電錶房

Exhaust Fan Room = Exhaust Fan Room 抽氣扇機房

FH = Fire Hydrant 消防栓

Flat Roof = Flat Roof 平台

Flushing Pump Room = Flushing Water Pump Room 沖廁水泵房

HR = Hose Reel 消防喉轆 Kitchen = Kitchen 廚房

Lift = Lift 升降機

Lobby = Lift Lobby 升降機大堂

Lift Machine Room = Lift Machine Room 升降機機房

Living = Living Room 客廳

Master Bedroom = Master Bedroom 主人睡房

PD = Pipe Duct 管道槽

Pipe Duct Room = Pipe Duct Room 管道槽房

Platform = Platform 平台

Potable Pump Room = Potable Water Pump Room 食用水泵房

Refuse = Refuse Storage / Material Recovery Room 垃圾及物料回收房

Roof = Roof 天台

Sink = Sink 洗滌盆

Store = Store 儲物房

Study = Study Room 書房

Tel = Telephone Duct 電話線槽

Top of BW = Top of Bay Window 下層窗台頂

 $U = Up \perp$

UP = Utility Platform 工作平台

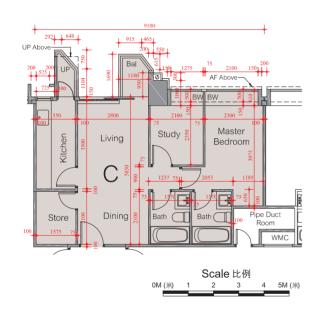
UP Above = Utility Platform Above 上層工作平台

Vent = Vent Duct 通風槽

Void = Void 中空

Tower 1 第一座 3/F Unit C, 5/F-6/F Unit C & 7/F-9/F Unit C (4/F is omitted) 3樓C單位,5樓-6樓C單位及7樓-9樓C單位 (不設4樓)

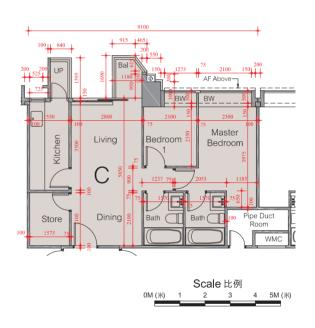




3/F Unit C Floor Plan 3樓C單位平面圖



5/F-6/F Unit C Floor Plan 5樓-6樓C單位平面圖



7/F-9/F Unit C Floor Plan 7樓-9樓C單位平面圖

Tower 1 第一座 3/F-10/F Unit D, 11/F-17/F Unit D & 20/F Unit E (4/F, 13/F & 14/F are omitted) 3樓-10樓D單位,11樓-17樓D單位及20樓E單位 (不設4樓、13樓及14樓)

Note:

- 1. The internal areas of the residential properties on the upper floors will generally be slightly larger than those on the lower floors because of the reducing thickness of the structural walls on the upper floors.
- 2. The dimensions in the floor plans are all structural dimensions in millimetre.

備註:

- 1. 因住宅物業的較高樓層的結構牆的厚度遞減,較高樓層的內部面積,一般比較低樓層的內部面積稍大。
- 2. 平面圖之尺規所列數字為以毫米標示之建築結構尺寸。

LEGEND 圖例

A/C = Air Conditioner Platform 空調機平台

A/C Above = Air Conditioner Platform Above 上層空調機平台

AF = Architectural Feature 建築裝飾

AF Above = Architectural Feature Above 上層建築裝飾

Bal = Balcony 露台

Bal Above = Balcony Above 上層露台

Bal Below = Balcony Below 下層露台

Bath = Bathroom 浴室

BL Above = Building Line Above 上層建築

BW = Bay Window 窗台

BW Above = Bay Window Above 上層窗台

Bedroom = Bedroom 睡房

Canopy Below = Canopy Below 下層簷篷

CABD Room = Communal Aerial Broadcast Distribution Room 公共天線系統房

Counter Top = Counter Top 檯面

 $D = Down \top$

Dining = Dining Room 飯廳

Dog House = Mechanical & Electrical Services Duct connecting to the Floor Below 連接下層的機電設施管道

ELV = Extra Low Voltage Duct / Cabinet 低電壓管道/箱

EMR = Electricity Meter Room 電錶房

Exhaust Fan Room = Exhaust Fan Room 抽氣扇機房

FH = Fire Hydrant 消防栓

Flat Roof = Flat Roof 平台

Flushing Pump Room = Flushing Water Pump Room 沖廁水泵房

HR = Hose Reel 消防喉轆 Kitchen = Kitchen 廚房

Lift = Lift 升降機

Lobby = Lift Lobby 升降機大堂

Lift Machine Room = Lift Machine Room 升降機機房

Living = Living Room 客廳

Master Bedroom = Master Bedroom 主人睡房

PD = Pipe Duct 管道槽

Pipe Duct Room = Pipe Duct Room 管道槽房

Platform = Platform 平台

Potable Pump Room = Potable Water Pump Room 食用水泵房

Refuse = Refuse Storage / Material Recovery Room 垃圾及物料回收房

Roof = Roof 天台

Sink = Sink 洗滌盆

Store = Store 儲物房

Study = Study Room 書房

Tel = Telephone Duct 電話線槽

Top of BW = Top of Bay Window 下層窗台頂

 $U = Up \perp$

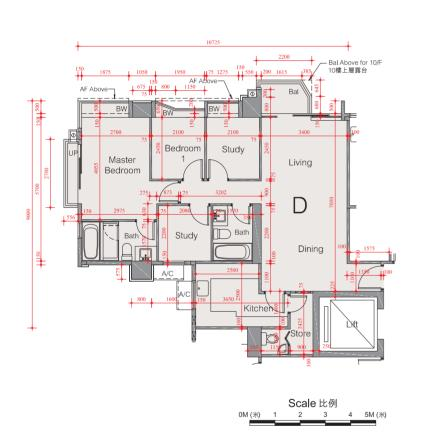
UP = Utility Platform 工作平台

UP Above = Utility Platform Above 上層工作平台

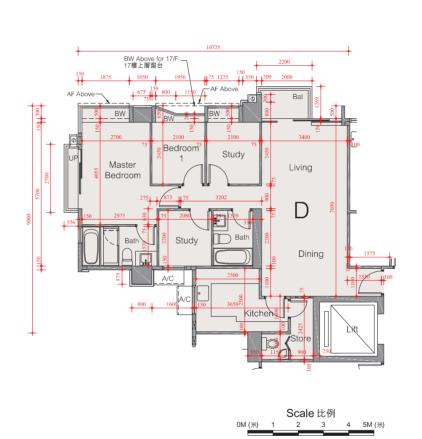
Vent = Vent Duct 通風槽

Void = Void 中空

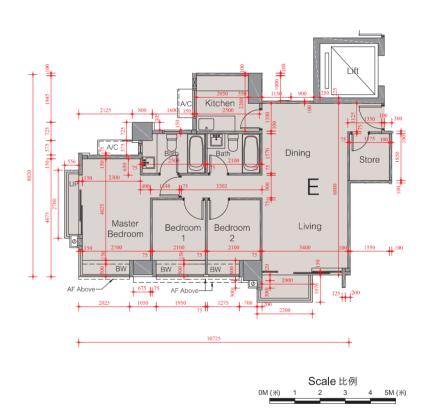
Tower 1 第一座 3/F-10/F Unit D, 11/F-17/F Unit D & 20/F Unit E (4/F, 13/F & 14/F are omitted) 3樓-10樓D單位,11樓-17樓D單位及20樓E單位 (不設4樓、13樓及14樓)



3/F-10/F Unit D Floor Plan 3樓-10樓D單位平面圖



11/F-17/F Unit D Floor Plan 11樓-17樓D單位平面圖



20/F Unit E Floor Plan 20樓E單位平面圖



Tower 1 第一座 ^{21/F-22/F} _{21樓-22樓}

IHAD	Unit 單位									
Description 描述	A	В	С	D	E	F	G	Н		
Floor-to-floor height (refer to the height between the top surface of the structural slab of a floor and the top surface of the structural slab of its immediate upper floor) of each residential property 每個住宅物業的層與層之間的高度(指該樓層之石屎地台面與上一層石屎地台面之高度距離)	2.90m (米)									
The thickness of the floor slabs (excluding plaster) of each residential property 每個住宅物業的樓板的厚度(不包括灰泥)	135mm(毫米) 150mm(毫米) 185mm(毫米)	125mm(毫米) 135mm(毫米) 150mm(毫米) 185mm(毫米)	125mm(毫米) 135mm(毫米) 150mm(毫米) 185mm(毫米)	135mm(毫米) 150mm(毫米) 185mm(毫米) 225mm(毫米)	135mm(毫米) 150mm(毫米) 185mm(毫米) 225mm(毫米)	125mm(毫米) 135mm(毫米) 150mm(毫米) 185mm(毫米)	125mm(毫米) 135mm(毫米) 150mm(毫米) 185mm(毫米)	135mm(毫米) 150mm(毫米) 185mm(毫米)		

Note:

- 1. The internal areas of the residential properties on the upper floors will generally be slightly larger than those on the lower floors because of the reducing thickness of the structural walls on the upper floors.
- 2. The dimensions in the floor plans are all structural dimensions in millimetre.

備註:

- 1. 因住宅物業的較高樓層的結構牆的厚度遞減,較高樓層的內部面積,一般比較低 樓層的內部面積稍大。
- 2. 平面圖之尺規所列數字為以毫米標示之建築結構尺寸。

LEGEND 圖例

A/C = Air Conditioner Platform 空調機平台

A/C Above = Air Conditioner Platform Above 上層空調機平台

AF = Architectural Feature 建築裝飾

AF Above = Architectural Feature Above 上層建築裝飾

Bal = Balcony 露台

Bal Above = Balcony Above 上層露台

Bal Below = Balcony Below 下層露台

Bath = Bathroom 浴室

BL Above = Building Line Above 上層建築

BW = Bay Window 窗台

BW Above = Bay Window Above 上層窗台

Bedroom = Bedroom 睡房

Canopy Below = Canopy Below 下層簷篷

CABD Room = Communal Aerial Broadcast Distribution Room 公共天線系統房

Counter Top = Counter Top 檯面

 $D = Down \top$

Dining = Dining Room 飯廳

Dog House = Mechanical & Electrical Services Duct connecting to the Floor Below 連接下層的機電設施管道

ELV = Extra Low Voltage Duct / Cabinet 低電壓管道/箱

EMR = Electricity Meter Room 電錶房

Exhaust Fan Room = Exhaust Fan Room 抽氣扇機房

FH = Fire Hydrant 消防栓

Flat Roof = Flat Roof 平台

Flushing Pump Room = Flushing Water Pump Room 沖廁水泵房

HR = Hose Reel 消防喉轆 Kitchen = Kitchen 廚房

Lift = Lift 升降機

Lobby = Lift Lobby 升降機大堂

Lift Machine Room = Lift Machine Room 升降機機房

Living = Living Room 客廳

Master Bedroom = Master Bedroom 主人睡房

PD = Pipe Duct 管道槽

Pipe Duct Room = Pipe Duct Room 管道槽房

Platform = Platform 平台

Potable Pump Room = Potable Water Pump Room 食用水泵房

Refuse = Refuse Storage / Material Recovery Room 垃圾及物料回收房

Roof = Roof 天台

Sink = Sink 洗滌盆

Store = Store 儲物房

Study = Study Room 書房

Tel = Telephone Duct 電話線槽

Top of BW = Top of Bay Window 下層窗台頂

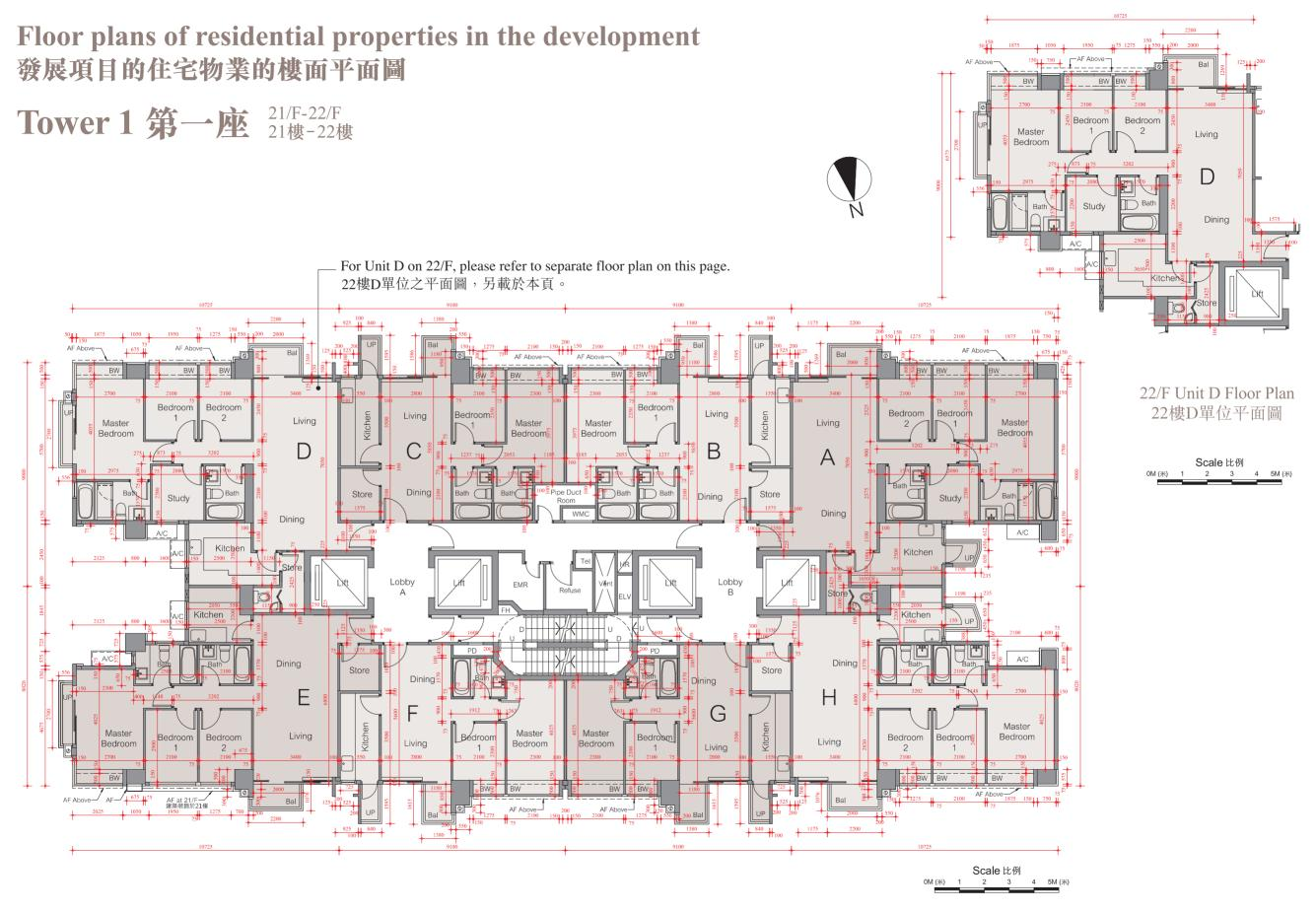
 $U = Up \perp$

UP = Utility Platform 工作平台

UP Above = Utility Platform Above 上層工作平台

Vent = Vent Duct 通風槽

Void = Void 中空



Tower 1 第一座 23/F-26/F (24/F is omitted) 23樓-26樓 (不設24樓)

		Unit 單位								
Description 描述	Floor 樓層	A	В	С	D	E	F	G	Н	
Floor-to-floor height (refer to the height between the top surface of the structural slab of a floor and the top surface of the structural slab of its immediate upper floor) of each residential property 每個住宅物業的層與層之間的高度(指該樓層之石屎地台面與上一層石屎地台面之高度距離)	23/F-26/F 23樓-26樓	2.90m (米)								
The thickness of the floor slabs (excluding plaster) of each residential property	23/F-25/F 23樓-25樓	135mm(毫米) 150mm(毫米) 185mm(毫米)	125mm(毫米) 135mm(毫米) 150mm(毫米) 185mm(毫米)	125mm(毫米) 135mm(毫米) 150mm(毫米) 185mm(毫米)	135mm(毫米) 150mm(毫米) 185mm(毫米) 225mm(毫米)	135mm(毫米) 150mm(毫米) 185mm(毫米) 225mm(毫米)	125mm(毫米) 135mm(毫米) 150mm(毫米) 185mm(毫米)	125mm(毫米) 135mm(毫米) 150mm(毫米) 185mm(毫米)	135mm(毫米) 150mm(毫米) 185mm(毫米)	
每個住宅物業的樓板的厚度(不包括 灰泥)	26/F 26樓	135mm(毫米) 150mm(毫米) 185mm(毫米)	135mm(毫米) 150mm(毫米) 185mm(毫米)	135mm(毫米) 150mm(毫米) 185mm(毫米)	135mm(毫米) 150mm(毫米) 185mm(毫米) 225mm(毫米)	135mm(毫米) 150mm(毫米) 185mm(毫米) 225mm(毫米)	125mm(毫米) 135mm(毫米) 150mm(毫米) 185mm(毫米)	125mm(毫米) 135mm(毫米) 150mm(毫米) 185mm(毫米)	135mm(毫米) 150mm(毫米) 185mm(毫米)	

Note:

- 1. The internal areas of the residential properties on the upper floors will generally be slightly larger than those on the lower floors because of the reducing thickness of the structural walls on the upper floors.
- 2. The dimensions in the floor plans are all structural dimensions in millimetre.

備註:

- 1. 因住宅物業的較高樓層的結構牆的厚度遞減,較高樓層的內部面積,一般比較低樓層的內部面積稍大。
- 2. 平面圖之尺規所列數字為以毫米標示之建築結構尺寸。

LEGEND 圖例

A/C = Air Conditioner Platform 空調機平台

A/C Above = Air Conditioner Platform Above 上層空調機平台

AF = Architectural Feature 建築裝飾

AF Above = Architectural Feature Above 上層建築裝飾

Bal = Balcony 露台

Bal Above = Balcony Above 上層露台

Bal Below = Balcony Below 下層露台

Bath = Bathroom 浴室

BL Above = Building Line Above 上層建築

BW = Bay Window 窗台

BW Above = Bay Window Above 上層窗台

Bedroom = Bedroom 睡房

Canopy Below = Canopy Below 下層簷篷

CABD Room = Communal Aerial Broadcast Distribution Room 公共天線系統房

Counter Top = Counter Top 檯面

 $D = Down \top$

Dining = Dining Room 飯廳

Dog House = Mechanical & Electrical Services Duct connecting to the Floor Below 連接下層的機電設施管道

ELV = Extra Low Voltage Duct / Cabinet 低電壓管道/箱

EMR = Electricity Meter Room 電錶房

Exhaust Fan Room = Exhaust Fan Room 抽氣扇機房

FH = Fire Hydrant 消防栓

Flat Roof = Flat Roof 平台

Flushing Pump Room = Flushing Water Pump Room 沖廁水泵房

HR = Hose Reel 消防喉轆

Kitchen = Kitchen 廚房

Lift = Lift 升降機

Lobby = Lift Lobby 升降機大堂

Lift Machine Room = Lift Machine Room 升降機機房

Living = Living Room 客廳

Master Bedroom = Master Bedroom 主人睡房

PD = Pipe Duct 管道槽

Pipe Duct Room = Pipe Duct Room 管道槽房

Platform = Platform 平台

Potable Pump Room = Potable Water Pump Room 食用水泵房

Refuse = Refuse Storage / Material Recovery Room 垃圾及物料回收房

Roof = Roof 天台

Sink = Sink 洗滌盆

Store = Store 儲物房

Study = Study Room 書房

Tel = Telephone Duct 電話線槽

Top of BW = Top of Bay Window 下層窗台頂

 $U = Up \perp$

UP = Utility Platform 工作平台

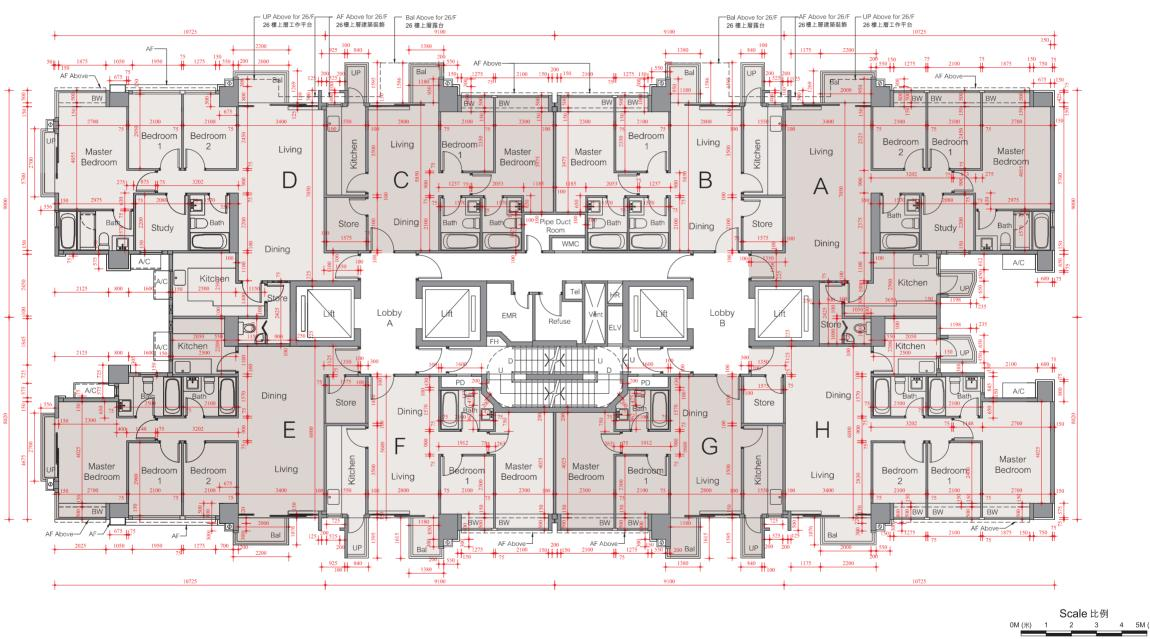
UP Above = Utility Platform Above 上層工作平台

Vent = Vent Duct 通風槽

Void = Void 中空

Tower 1 第一座 23/F-26/F (24/F is omitted) (不設24樓)





Tower 1 第一座 27/F 27/#

	Unit 單位								
Description 描述	A	В	E	F	G	Н			
Floor-to-floor height (refer to the height between the top surface of the structural slab of a floor and the top surface of the structural slab of its immediate upper floor) of each residential property 每個住宅物業的層與層之間的高度(指該樓層之石屎地台面與上一層石屎地台面之高度距離)			3.20m (米)	,3.24m (米)					
The thickness of the floor slabs (excluding plaster) of each residential property 每個住宅物業的樓板的厚度(不包括灰泥)	135mm(毫米) 150mm(毫米) 175mm(毫米) 185mm(毫米) 200mm(毫米) 250mm(毫米)	135mm(毫米) 150mm(毫米) 175mm(毫米) 185mm(毫米) 200mm(毫米) 250mm(毫米)	135mm(毫米) 150mm(毫米) 185mm(毫米) 200mm(毫米) 225mm(毫米)	135mm(毫米) 150mm(毫米) 185mm(毫米)	135mm(毫米) 150mm(毫米) 185mm(毫米)	135mm(毫米) 150mm(毫米) 185mm(毫米) 200mm(毫米)			

Note:

- 1. The internal areas of the residential properties on the upper floors will generally be slightly larger than those on the lower floors because of the reducing thickness of the structural walls on the upper floors.
- 2. The dimensions in the floor plans are all structural dimensions in millimetre.

備註:

- 1. 因住宅物業的較高樓層的結構牆的厚度遞減,較高樓層的內部面積,一般比較低樓層的內部面積稍大。
- 2. 平面圖之尺規所列數字為以毫米標示之建築結構尺寸。

LEGEND 圖例

A/C = Air Conditioner Platform 空調機平台

A/C Above = Air Conditioner Platform Above 上層空調機平台

AF = Architectural Feature 建築裝飾

AF Above = Architectural Feature Above 上層建築裝飾

Bal = Balcony 露台

Bal Above = Balcony Above 上層露台

Bal Below = Balcony Below 下層露台

Bath = Bathroom 浴室

BL Above = Building Line Above 上層建築

BW = Bay Window 窗台

BW Above = Bay Window Above 上層窗台

Bedroom = Bedroom 睡房

Canopy Below = Canopy Below 下層簷篷

CABD Room = Communal Aerial Broadcast Distribution Room 公共天線系統房

Counter Top = Counter Top 檯面

 $D = Down \top$

Dining = Dining Room 飯廳

Dog House = Mechanical & Electrical Services Duct connecting to the Floor Below 連接下層的機電設施管道

ELV = Extra Low Voltage Duct / Cabinet 低電壓管道/箱

EMR = Electricity Meter Room 電錶房

Exhaust Fan Room = Exhaust Fan Room 抽氣扇機房

FH = Fire Hydrant 消防栓

Flat Roof = Flat Roof 平台

Flushing Pump Room = Flushing Water Pump Room 沖廁水泵房

HR = Hose Reel 消防喉轆

Kitchen = Kitchen 廚房

Lift = Lift 升降機

Lobby = Lift Lobby 升降機大堂

Lift Machine Room = Lift Machine Room 升降機機房

Living = Living Room 客廳

Master Bedroom = Master Bedroom 主人睡房

PD = Pipe Duct 管道槽

Pipe Duct Room = Pipe Duct Room 管道槽房

Platform = Platform 平台

Potable Pump Room = Potable Water Pump Room 食用水泵房

Refuse = Refuse Storage / Material Recovery Room 垃圾及物料回收房

Roof = Roof 天台

Sink = Sink 洗滌盆

Store = Store 儲物房

Study = Study Room 書房

Tel = Telephone Duct 電話線槽

Top of BW = Top of Bay Window 下層窗台頂

 $U = Up \perp$

UP = Utility Platform 工作平台

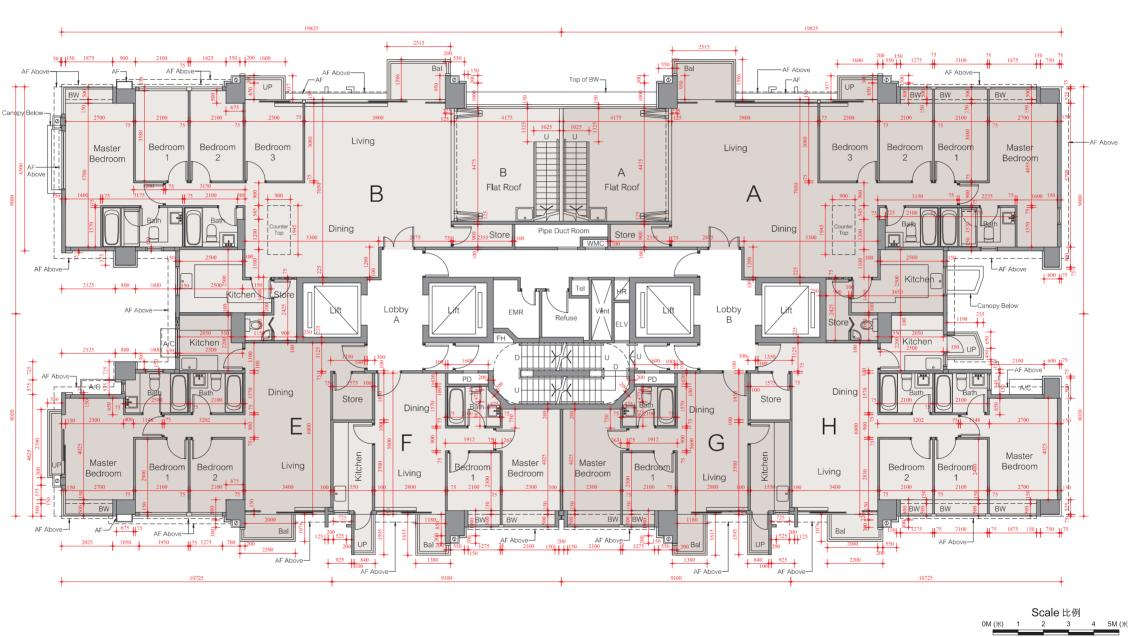
UP Above = Utility Platform Above 上層工作平台

Vent = Vent Duct 通風槽

Void = Void 中空

Tower 1 第一座 27/F 27樓





Tower 1 第一座 Roof 天台

Note:

- 1. The internal areas of the residential properties on the upper floors will generally be slightly larger than those on the lower floors because of the reducing thickness of the structural walls on the upper floors.
- 2. The dimensions in the floor plans are all structural dimensions in millimetre.

備註:

- 1. 因住宅物業的較高樓層的結構牆的厚度遞減,較高樓層的內部面積,一般比較低樓層的內部面積稍大。
- 2. 平面圖之尺規所列數字為以毫米標示之建築結構尺寸。

LEGEND 圖例

A/C = Air Conditioner Platform 空調機平台

A/C Above = Air Conditioner Platform Above 上層空調機平台

AF = Architectural Feature 建築裝飾

AF Above = Architectural Feature Above 上層建築裝飾

Bal = Balcony 露台

Bal Above = Balcony Above 上層露台

Bal Below = Balcony Below 下層露台

Bath = Bathroom 浴室

BL Above = Building Line Above 上層建築

BW = Bay Window 窗台

BW Above = Bay Window Above 上層窗台

Bedroom = Bedroom 睡房

Canopy Below = Canopy Below 下層簷篷

CABD Room = Communal Aerial Broadcast Distribution Room 公共天線系統房

Counter Top = Counter Top 檯面

 $D = Down \top$

Dining = Dining Room 飯廳

Dog House = Mechanical & Electrical Services Duct connecting to the Floor Below 連接下層的機電設施管道

ELV = Extra Low Voltage Duct / Cabinet 低電壓管道/箱

EMR = Electricity Meter Room 電錶房

Exhaust Fan Room = Exhaust Fan Room 抽氣扇機房

FH = Fire Hydrant 消防栓

Flat Roof = Flat Roof 平台

Flushing Pump Room = Flushing Water Pump Room 沖廁水泵房

HR = Hose Reel 消防喉轆 Kitchen = Kitchen 廚房

Lift = Lift 升降機

Lobby = Lift Lobby 升降機大堂

Lift Machine Room = Lift Machine Room 升降機機房

Living = Living Room 客廳

Master Bedroom = Master Bedroom 主人睡房

PD = Pipe Duct 管道槽

Pipe Duct Room = Pipe Duct Room 管道槽房

Platform = Platform 平台

Potable Pump Room = Potable Water Pump Room 食用水泵房

Refuse = Refuse Storage / Material Recovery Room 垃圾及物料回收房

Roof = Roof 天台

Sink = Sink 洗滌盆

Store = Store 儲物房

Study = Study Room 書房

Tel = Telephone Duct 電話線槽

Top of BW = Top of Bay Window 下層窗台頂

 $U = Up \perp$

UP = Utility Platform 工作平台

UP Above = Utility Platform Above 上層工作平台

Vent = Vent Duct 通風槽

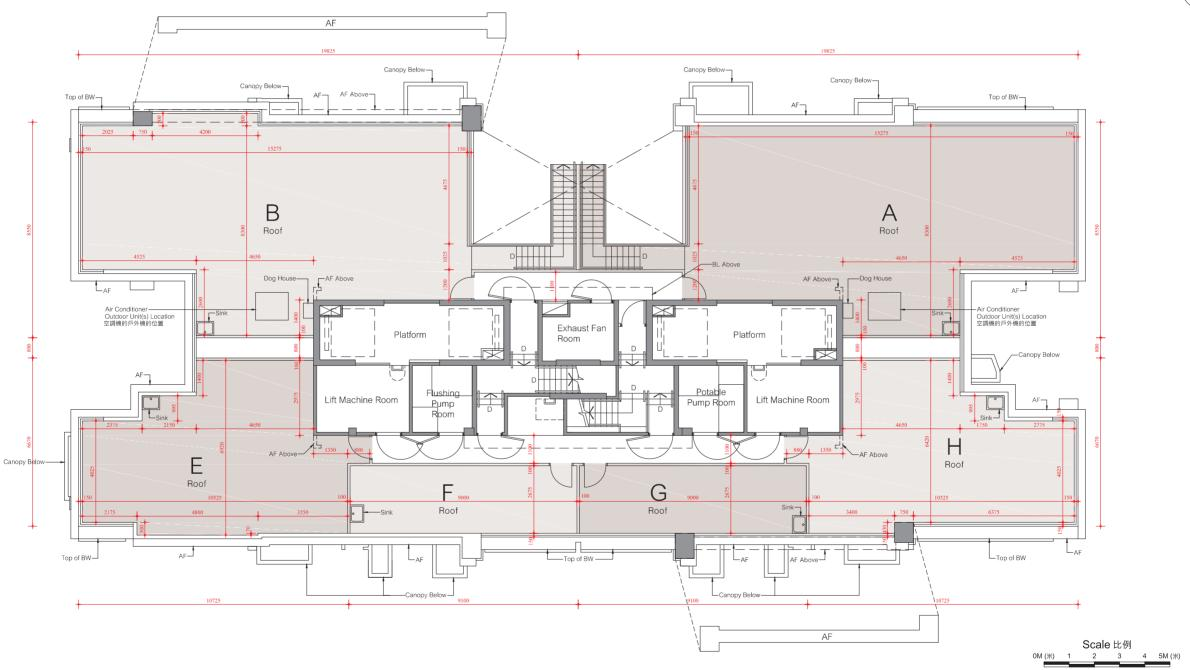
Void = Void 中空

Floor plans of residential properties in the development

發展項目的住宅物業的樓面平面圖

Tower 1 第一座 Roof 天台





Tower 2 第二座 ^{2/F} _{2樓}

	Unit 單位									
Description 描述	A	В	С	D	E	F	G	Н		
Floor-to-floor height (refer to the height between the top surface of the structural slab of a floor and the top surface of the structural slab of its immediate upper floor) of each residential property 每個住宅物業的層與層之間的高度(指該樓層之石屎地台面與上一層石屎地台面之高度距離)	2.90m (米)									
The thickness of the floor slabs (excluding plaster) of each residential property 每個住宅物業的樓板的厚度 (不包括灰泥)	135mm(毫米) 150mm(毫米) 185mm(毫米)	125mm(毫米) 135mm(毫米) 150mm(毫米) 185mm(毫米)	125mm(毫米) 135mm(毫米) 150mm(毫米) 185mm(毫米)	135mm(毫米) 150mm(毫米) 185mm(毫米)	135mm(毫米) 150mm(毫米) 185mm(毫米)	125mm(毫米) 135mm(毫米) 150mm(毫米) 185mm(毫米)	125mm(毫米) 135mm(毫米) 150mm(毫米) 185mm(毫米)	135mm(毫米) 150mm(毫米) 185mm(毫米)		

Note:

- 1. The internal areas of the residential properties on the upper floors will generally be slightly larger than those on the lower floors because of the reducing thickness of the structural walls on the upper floors.
- 2. The dimensions in the floor plans are all structural dimensions in millimetre.

備註:

- 1. 因住宅物業的較高樓層的結構牆的厚度遞減,較高樓層的內部面積,一般比較低 樓層的內部面積稍大。
- 2. 平面圖之尺規所列數字為以毫米標示之建築結構尺寸。

LEGEND 圖例

A/C = Air Conditioner Platform 空調機平台

A/C Above = Air Conditioner Platform Above 上層空調機平台

AF = Architectural Feature 建築裝飾

AF Above = Architectural Feature Above 上層建築裝飾

Bal = Balcony 露台

Bal Above = Balcony Above 上層露台

Bal Below = Balcony Below 下層露台

Bath = Bathroom 浴室

BL Above = Building Line Above 上層建築

BW = Bay Window 窗台

BW Above = Bay Window Above 上層窗台

Bedroom = Bedroom 睡房

Canopy Below = Canopy Below 下層簷篷

CABD Room = Communal Aerial Broadcast Distribution Room 公共天線系統房

Counter Top = Counter Top 檯面

 $D = Down \top$

Dining = Dining Room 飯廳

Dog House = Mechanical & Electrical Services Duct connecting to the Floor Below 連接下層的機電設施管道

ELV = Extra Low Voltage Duct / Cabinet 低電壓管道/箱

EMR = Electricity Meter Room 電錶房

Exhaust Fan Room = Exhaust Fan Room 抽氣扇機房

FH = Fire Hydrant 消防栓

Flat Roof = Flat Roof 平台

Flushing Pump Room = Flushing Water Pump Room 沖廁水泵房

HR = Hose Reel 消防喉轆 Kitchen = Kitchen 廚房

Lift = Lift 升降機

Lobby = Lift Lobby 升降機大堂

Lift Machine Room = Lift Machine Room 升降機機房

Living = Living Room 客廳

Master Bedroom = Master Bedroom 主人睡房

PD = Pipe Duct 管道槽

Pipe Duct Room = Pipe Duct Room 管道槽房

Platform = Platform 平台

Potable Pump Room = Potable Water Pump Room 食用水泵房

Refuse = Refuse Storage / Material Recovery Room 垃圾及物料回收房

Roof = Roof 天台

Sink = Sink 洗滌盆

Store = Store 儲物房

Study = Study Room 書房

Tel = Telephone Duct 電話線槽

Top of BW = Top of Bay Window 下層窗台頂

 $U = Up \perp$

UP = Utility Platform 工作平台

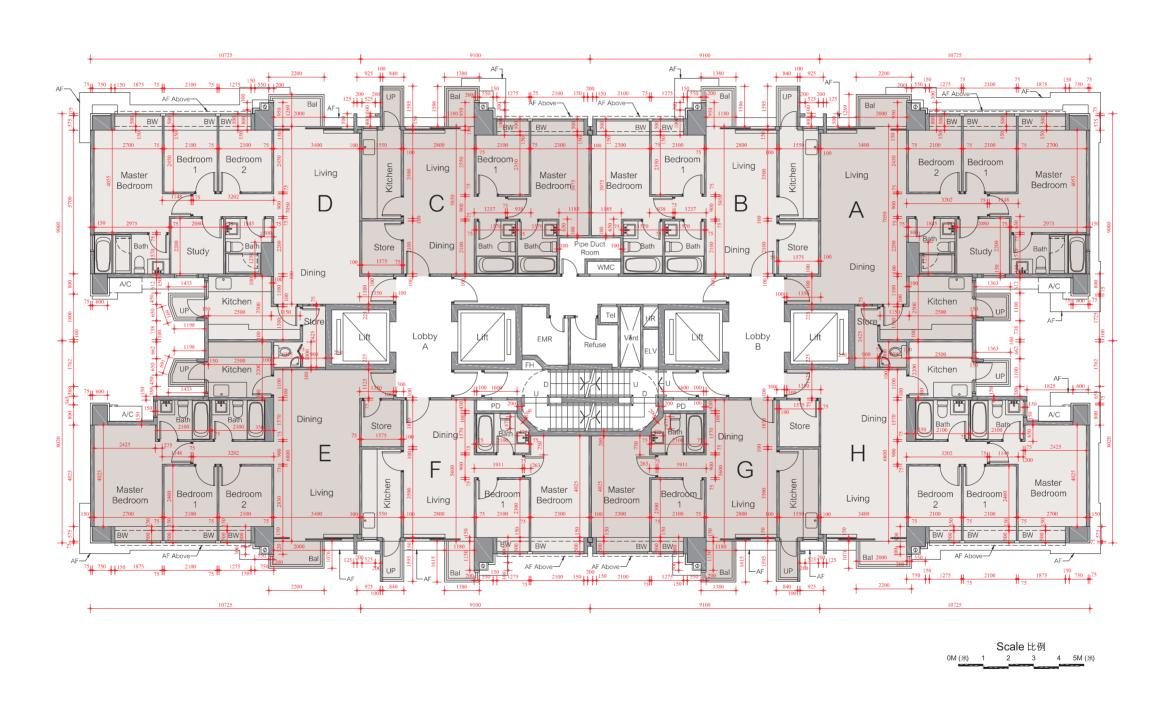
UP Above = Utility Platform Above 上層工作平台

Vent = Vent Duct 通風槽

Void = Void 中空

Tower 2 第二座 2/F 2樓





Tower 2 第二座 3/F-20/F (4/F, 13/F & 14/F are omitted) 3樓-20樓 (不設4樓、13樓及14樓)

				Unit	單位					
Description 描述	A	В	С	D	E	F	G	Н		
Floor-to-floor height (refer to the height between the top surface of the structural slab of a floor and the top surface of the structural slab of its immediate upper floor) of each residential property 每個住宅物業的層與層之間的高度(指該樓層之石屎地台面與上一層石屎地台面之高度距離)		2.90m (米)								
The thickness of the floor slabs (excluding plaster) of each residential property 每個住宅物業的樓板的厚度(不包括灰泥)	135mm(毫米) 150mm(毫米) 185mm(毫米)	125mm(毫米) 135mm(毫米) 150mm(毫米) 185mm(毫米)	125mm(毫米) 135mm(毫米) 150mm(毫米) 185mm(毫米)	135mm(毫米) 150mm(毫米) 185mm(毫米)	135mm(毫米) 150mm(毫米) 185mm(毫米)	125mm(毫米) 135mm(毫米) 150mm(毫米) 185mm(毫米)	125mm(毫米) 135mm(毫米) 150mm(毫米) 185mm(毫米)	135mm(毫米) 150mm(毫米) 185mm(毫米)		

Note:

- 1. The internal areas of the residential properties on the upper floors will generally be slightly larger than those on the lower floors because of the reducing thickness of the structural walls on the upper floors.
- 2. The dimensions in the floor plans are all structural dimensions in millimetre.

備註:

- 1. 因住宅物業的較高樓層的結構牆的厚度遞減,較高樓層的內部面積,一般比較低樓層的內部面積稍大。
- 2. 平面圖之尺規所列數字為以毫米標示之建築結構尺寸。

LEGEND 圖例

A/C = Air Conditioner Platform 空調機平台

A/C Above = Air Conditioner Platform Above 上層空調機平台

AF = Architectural Feature 建築裝飾

AF Above = Architectural Feature Above 上層建築裝飾

Bal = Balcony 露台

Bal Above = Balcony Above 上層露台

Bal Below = Balcony Below 下層露台

Bath = Bathroom 浴室

BL Above = Building Line Above 上層建築

BW = Bay Window 窗台

BW Above = Bay Window Above 上層窗台

Bedroom = Bedroom 睡房

Canopy Below = Canopy Below 下層簷篷

CABD Room = Communal Aerial Broadcast Distribution Room 公共天線系統房

Counter Top = Counter Top 檯面

 $D = Down \top$

Dining = Dining Room 飯廳

Dog House = Mechanical & Electrical Services Duct connecting to the Floor Below 連接下層的機電設施管道

ELV = Extra Low Voltage Duct / Cabinet 低電壓管道/箱

EMR = Electricity Meter Room 電錶房

Exhaust Fan Room = Exhaust Fan Room 抽氣扇機房

FH = Fire Hydrant 消防栓

Flat Roof = Flat Roof 平台

Flushing Pump Room = Flushing Water Pump Room 沖廁水泵房

HR = Hose Reel 消防喉轆 Kitchen = Kitchen 廚房

Lift = Lift 升降機

Lobby = Lift Lobby 升降機大堂

Lift Machine Room = Lift Machine Room 升降機機房

Living = Living Room 客廳

Master Bedroom = Master Bedroom 主人睡房

PD = Pipe Duct 管道槽

Pipe Duct Room = Pipe Duct Room 管道槽房

Platform = Platform 平台

Potable Pump Room = Potable Water Pump Room 食用水泵房

Refuse = Refuse Storage / Material Recovery Room 垃圾及物料回收房

Roof = Roof 天台

Sink = Sink 洗滌盆

Store = Store 儲物房

Study = Study Room 書房

Tel = Telephone Duct 電話線槽

Top of BW = Top of Bay Window 下層窗台頂

 $U = Up \perp$

UP = Utility Platform 工作平台

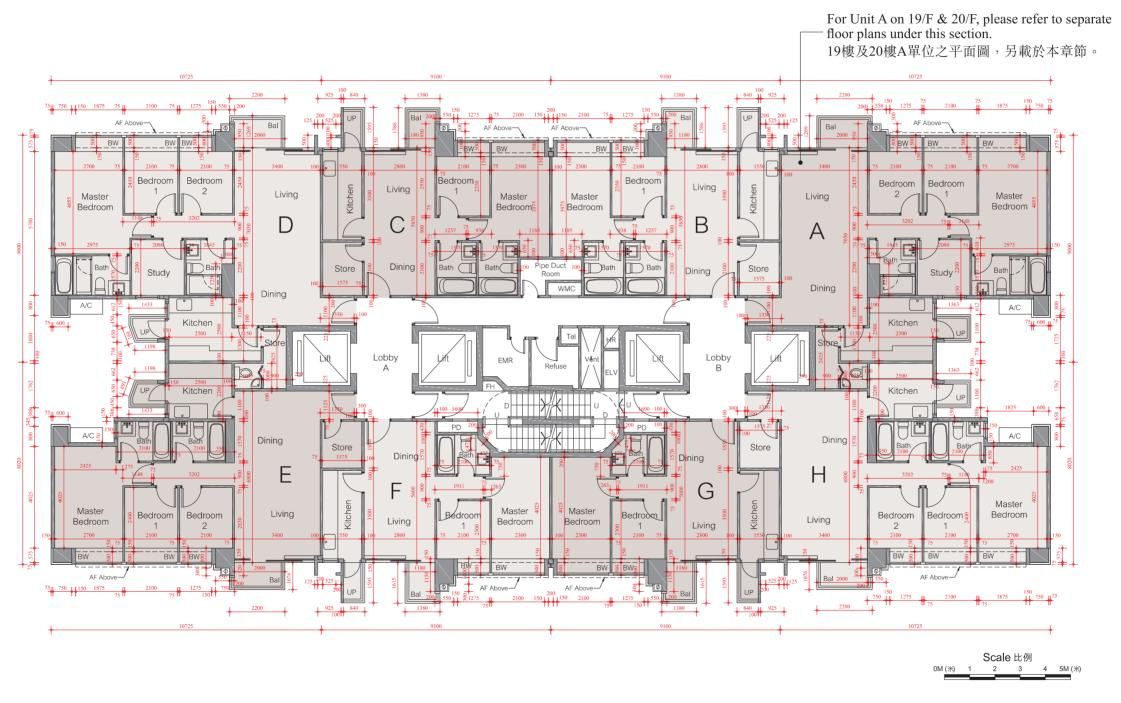
UP Above = Utility Platform Above 上層工作平台

Vent = Vent Duct 通風槽

Void = Void 中空

Tower 2 第二座 3/F-20/F (4/F, 13/F & 14/F are omitted) 3樓-20樓 (不設4樓、13樓及14樓)





Tower 2 第二座 19/F Unit A & 20/F Unit A 19樓A單位及20樓A單位

Note:

- 1. The internal areas of the residential properties on the upper floors will generally be slightly larger than those on the lower floors because of the reducing thickness of the structural walls on the upper floors.
- 2. The dimensions in the floor plans are all structural dimensions in millimetre.

備註:

- 1. 因住宅物業的較高樓層的結構牆的厚度遞減,較高樓層的內部面積,一般比較低樓層的內部面積稍大。
- 2. 平面圖之尺規所列數字為以毫米標示之建築結構尺寸。

LEGEND 圖例

A/C = Air Conditioner Platform 空調機平台

A/C Above = Air Conditioner Platform Above 上層空調機平台

AF = Architectural Feature 建築裝飾

AF Above = Architectural Feature Above 上層建築裝飾

Bal = Balcony 露台

Bal Above = Balcony Above 上層露台

Bal Below = Balcony Below 下層露台

Bath = Bathroom 浴室

BL Above = Building Line Above 上層建築

BW = Bay Window 窗台

BW Above = Bay Window Above 上層窗台

Bedroom = Bedroom 睡房

Canopy Below = Canopy Below 下層簷篷

CABD Room = Communal Aerial Broadcast Distribution Room 公共天線系統房

Counter Top = Counter Top 檯面

 $D = Down \top$

Dining = Dining Room 飯廳

Dog House = Mechanical & Electrical Services Duct connecting to the Floor Below 連接下層的機電設施管道

ELV = Extra Low Voltage Duct / Cabinet 低電壓管道/箱

EMR = Electricity Meter Room 電錶房

Exhaust Fan Room = Exhaust Fan Room 抽氣扇機房

FH = Fire Hydrant 消防栓

Flat Roof = Flat Roof 平台

Flushing Pump Room = Flushing Water Pump Room 沖廁水泵房

HR = Hose Reel 消防喉轆 Kitchen = Kitchen 廚房

Lift = Lift 升降機

Lobby = Lift Lobby 升降機大堂

Lift Machine Room = Lift Machine Room 升降機機房

Living = Living Room 客廳

Master Bedroom = Master Bedroom 主人睡房

PD = Pipe Duct 管道槽

Pipe Duct Room = Pipe Duct Room 管道槽房

Platform = Platform 平台

Potable Pump Room = Potable Water Pump Room 食用水泵房

Refuse = Refuse Storage / Material Recovery Room 垃圾及物料回收房

Roof = Roof 天台

Sink = Sink 洗滌盆

Store = Store 儲物房

Study = Study Room 書房

Tel = Telephone Duct 電話線槽

Top of BW = Top of Bay Window 下層窗台頂

 $U = Up \perp$

UP = Utility Platform 工作平台

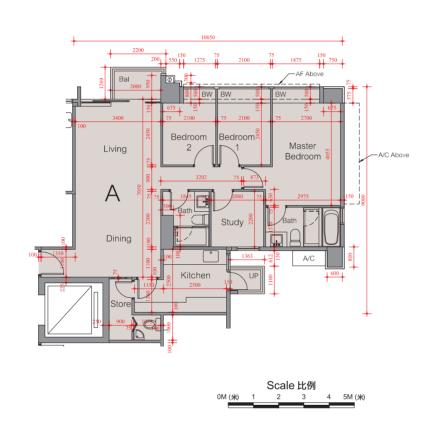
UP Above = Utility Platform Above 上層工作平台

Vent = Vent Duct 通風槽

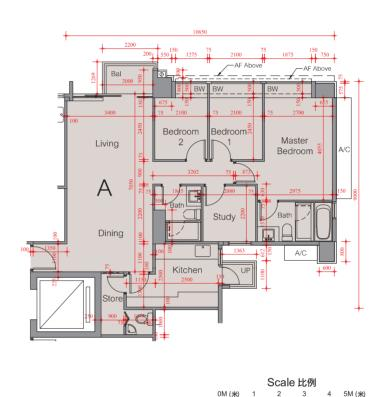
Void = Void 中空

Tower 2 第二座 19/F Unit A & 20/F Unit A 19樓A單位及20樓A單位





19/F Unit A Floor Plan 19樓A單位平面圖



20/F Unit A Floor Plan 20樓A單位平面圖

Tower 2 第二座 ^{21/F-22/F} _{21樓-22樓}

	Unit 單位									
Description 描述	A	В	С	D	E	F	G	Н		
Floor-to-floor height (refer to the height between the top surface of the structural slab of a floor and the top surface of the structural slab of its immediate upper floor) of each residential property 每個住宅物業的層與層之間的高度(指該樓層之石屎地台面與上一層石屎地台面之高度距離)	2.90m (米)									
The thickness of the floor slabs (excluding plaster) of each residential property 每個住宅物業的樓板的厚度 (不包括灰泥)	135mm(毫米) 150mm(毫米) 185mm(毫米)	125mm(毫米) 135mm(毫米) 150mm(毫米) 185mm(毫米)	125mm(毫米) 135mm(毫米) 150mm(毫米) 185mm(毫米)	135mm(毫米) 150mm(毫米) 185mm(毫米)	135mm(毫米) 150mm(毫米) 185mm(毫米)	125mm(毫米) 135mm(毫米) 150mm(毫米) 185mm(毫米)	125mm(毫米) 135mm(毫米) 150mm(毫米) 185mm(毫米)	135mm(毫米) 150mm(毫米) 185mm(毫米)		

Note:

- 1. The internal areas of the residential properties on the upper floors will generally be slightly larger than those on the lower floors because of the reducing thickness of the structural walls on the upper floors.
- 2. The dimensions in the floor plans are all structural dimensions in millimetre.

備註:

- 1. 因住宅物業的較高樓層的結構牆的厚度遞減,較高樓層的內部面積,一般比較低樓層的內部面積稍大。
- 2. 平面圖之尺規所列數字為以毫米標示之建築結構尺寸。

LEGEND 圖例

A/C = Air Conditioner Platform 空調機平台

A/C Above = Air Conditioner Platform Above 上層空調機平台

AF = Architectural Feature 建築裝飾

AF Above = Architectural Feature Above 上層建築裝飾

Bal = Balcony 露台

Bal Above = Balcony Above 上層露台

Bal Below = Balcony Below 下層露台

Bath = Bathroom 浴室

BL Above = Building Line Above 上層建築

BW = Bay Window 窗台

BW Above = Bay Window Above 上層窗台

Bedroom = Bedroom 睡房

Canopy Below = Canopy Below 下層簷篷

CABD Room = Communal Aerial Broadcast Distribution Room 公共天線系統房

Counter Top = Counter Top 檯面

 $D = Down \top$

Dining = Dining Room 飯廳

Dog House = Mechanical & Electrical Services Duct connecting to the Floor Below 連接下層的機電設施管道

ELV = Extra Low Voltage Duct / Cabinet 低電壓管道/箱

EMR = Electricity Meter Room 電錶房

Exhaust Fan Room = Exhaust Fan Room 抽氣扇機房

FH = Fire Hydrant 消防栓

Flat Roof = Flat Roof 平台

Flushing Pump Room = Flushing Water Pump Room 沖廁水泵房

HR = Hose Reel 消防喉轆 Kitchen = Kitchen 廚房

Lift = Lift 升降機

Lobby = Lift Lobby 升降機大堂

Lift Machine Room = Lift Machine Room 升降機機房

Living = Living Room 客廳

Master Bedroom = Master Bedroom 主人睡房

PD = Pipe Duct 管道槽

Pipe Duct Room = Pipe Duct Room 管道槽房

Platform = Platform 平台

Potable Pump Room = Potable Water Pump Room 食用水泵房

Refuse = Refuse Storage / Material Recovery Room 垃圾及物料回收房

Roof = Roof 天台

Sink = Sink 洗滌盆

Store = Store 儲物房

Study = Study Room 書房

Tel = Telephone Duct 電話線槽

Top of BW = Top of Bay Window 下層窗台頂

 $U = Up \perp$

UP = Utility Platform 工作平台

UP Above = Utility Platform Above 上層工作平台

Vent = Vent Duct 通風槽

Void = Void 中空

Lobby

Master

Bedroom

Lobby

Living

Bedroom

Tower 2 第二座 ^{21/F-22/F} _{21樓-22樓}

Bedroom

Bedroom

Bedroom

Living

D



Tower 2 第二座 23/F-26/F (24/F is omitted) 23樓-26樓 (不設24樓)

	T1 LB F3				Unit	單位				
Description 描述	Floor 樓層	A	В	С	D	E	F	G	Н	
Floor-to-floor height (refer to the height between the top surface of the structural slab of a floor and the top surface of the structural slab of its immediate upper floor) of each residential property 每個住宅物業的層與層之間的高度(指該樓層之石屎地台面與上一層石屎地台面之高度距離)	23/F-26/F 23樓-26樓		2.90m (米)							
The thickness of the floor slabs (excluding plaster) of each residential property	23/F-25/F 23樓-25樓	135mm(毫米) 150mm(毫米) 185mm(毫米)	125mm(毫米) 135mm(毫米) 150mm(毫米) 185mm(毫米)	125mm(毫米) 135mm(毫米) 150mm(毫米) 185mm(毫米)	135mm(毫米) 150mm(毫米) 185mm(毫米)	135mm(毫米) 150mm(毫米) 185mm(毫米)	125mm(毫米) 135mm(毫米) 150mm(毫米) 185mm(毫米)	125mm(毫米) 135mm(毫米) 150mm(毫米) 185mm(毫米)	135mm(毫米) 150mm(毫米) 185mm(毫米)	
每個住宅物業的樓板的厚度(不包括灰泥)	26/F 26樓	135mm(毫米) 150mm(毫米) 185mm(毫米)	135mm(毫米) 150mm(毫米) 185mm(毫米)	135mm(毫米) 150mm(毫米) 185mm(毫米)	135mm(毫米) 150mm(毫米) 185mm(毫米)	135mm(毫米) 150mm(毫米) 185mm(毫米)	125mm(毫米) 135mm(毫米) 150mm(毫米) 185mm(毫米)	125mm(毫米) 135mm(毫米) 150mm(毫米) 185mm(毫米)	135mm(毫米) 150mm(毫米) 185mm(毫米)	

Note:

- 1. The internal areas of the residential properties on the upper floors will generally be slightly larger than those on the lower floors because of the reducing thickness of the structural walls on the upper floors.
- 2. The dimensions in the floor plans are all structural dimensions in millimetre.

備註:

- 1. 因住宅物業的較高樓層的結構牆的厚度遞減,較高樓層的內部面積,一般比較低樓層的內部面積稍大。
- 2. 平面圖之尺規所列數字為以毫米標示之建築結構尺寸。

LEGEND 圖例

A/C = Air Conditioner Platform 空調機平台

A/C Above = Air Conditioner Platform Above 上層空調機平台

AF = Architectural Feature 建築裝飾

AF Above = Architectural Feature Above 上層建築裝飾

Bal = Balcony 露台

Bal Above = Balcony Above 上層露台

Bal Below = Balcony Below 下層露台

Bath = Bathroom 浴室

BL Above = Building Line Above 上層建築

BW = Bay Window 窗台

BW Above = Bay Window Above 上層窗台

Bedroom = Bedroom 睡房

Canopy Below = Canopy Below 下層簷篷

CABD Room = Communal Aerial Broadcast Distribution Room 公共天線系統房

Counter Top = Counter Top 檯面

 $D = Down \top$

Dining = Dining Room 飯廳

Dog House = Mechanical & Electrical Services Duct connecting to the Floor Below 連接下層的機電設施管道

ELV = Extra Low Voltage Duct / Cabinet 低電壓管道/箱

EMR = Electricity Meter Room 電錶房

Exhaust Fan Room = Exhaust Fan Room 抽氣扇機房

FH = Fire Hydrant 消防栓

Flat Roof = Flat Roof 平台

Flushing Pump Room = Flushing Water Pump Room 沖廁水泵房

HR = Hose Reel 消防喉轆

Kitchen = Kitchen 廚房

Lift = Lift 升降機

Lobby = Lift Lobby 升降機大堂

Lift Machine Room = Lift Machine Room 升降機機房

Living = Living Room 客廳

Master Bedroom = Master Bedroom 主人睡房

PD = Pipe Duct 管道槽

Pipe Duct Room = Pipe Duct Room 管道槽房

Platform = Platform 平台

Potable Pump Room = Potable Water Pump Room 食用水泵房

Refuse = Refuse Storage / Material Recovery Room 垃圾及物料回收房

Roof = Roof 天台

Sink = Sink 洗滌盆

Store = Store 儲物房

Study = Study Room 書房

Tel = Telephone Duct 電話線槽

Top of BW = Top of Bay Window 下層窗台頂

 $U = Up \perp$

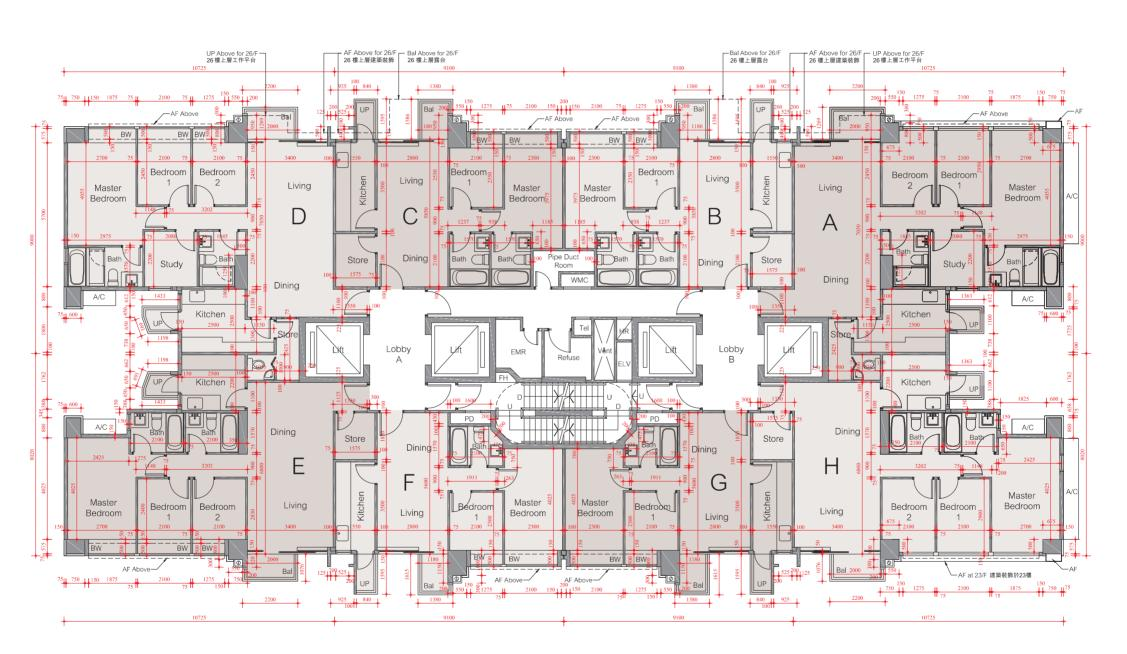
UP = Utility Platform 工作平台

UP Above = Utility Platform Above 上層工作平台

Vent = Vent Duct 通風槽

Void = Void 中空

Tower 2 第二座 23/F-26/F (24/F is omitted) 23樓-26樓 (不設24樓)







Tower 2 第二座 27/F 27樓

	Unit 單位								
Description 描述	A	В	E	F	G	Н			
Floor-to-floor height (refer to the height between the top surface of the structural slab of a floor and the top surface of the structural slab of its immediate upper floor) of each residential property 每個住宅物業的層與層之間的高度(指該樓層之石屎地台面與上一層石屎地台面之高度距離)			3.20m (米)	,3.24m (米)					
The thickness of the floor slabs (excluding plaster) of each residential property 每個住宅物業的樓板的厚度 (不包括灰泥)	135mm(毫米) 150mm(毫米) 175mm(毫米) 185mm(毫米) 200mm(毫米) 250mm(毫米)	135mm(毫米) 150mm(毫米) 175mm(毫米) 185mm(毫米) 200mm(毫米) 250mm(毫米)	135mm(毫米) 150mm(毫米) 185mm(毫米) 200mm(毫米)	135mm(毫米) 150mm(毫米) 185mm(毫米) 200mm(毫米)	135mm(毫米) 150mm(毫米) 185mm(毫米) 200mm(毫米)	135mm(毫米) 150mm(毫米) 185mm(毫米) 200mm(毫米)			

Note:

- 1. The internal areas of the residential properties on the upper floors will generally be slightly larger than those on the lower floors because of the reducing thickness of the structural walls on the upper floors.
- 2. The dimensions in the floor plans are all structural dimensions in millimetre.

備註:

- 1.因住宅物業的較高樓層的結構牆的厚度遞減,較高樓層的內部面積,一般比較低樓層的內部面積稍大。
- 2. 平面圖之尺規所列數字為以毫米標示之建築結構尺寸。

LEGEND 圖例

A/C = Air Conditioner Platform 空調機平台

A/C Above = Air Conditioner Platform Above 上層空調機平台

AF = Architectural Feature 建築裝飾

AF Above = Architectural Feature Above 上層建築裝飾

Bal = Balcony 露台

Bal Above = Balcony Above 上層露台

Bal Below = Balcony Below 下層露台

Bath = Bathroom 浴室

BL Above = Building Line Above 上層建築

BW = Bay Window 窗台

BW Above = Bay Window Above 上層窗台

Bedroom = Bedroom 睡房

Canopy Below = Canopy Below 下層簷篷

CABD Room = Communal Aerial Broadcast Distribution Room 公共天線系統房

Counter Top = Counter Top 檯面

 $D = Down \top$

Dining = Dining Room 飯廳

Dog House = Mechanical & Electrical Services Duct connecting to the Floor Below 連接下層的機電設施管道

ELV = Extra Low Voltage Duct / Cabinet 低電壓管道/箱

EMR = Electricity Meter Room 電錶房

Exhaust Fan Room = Exhaust Fan Room 抽氣扇機房

FH = Fire Hydrant 消防栓

Flat Roof = Flat Roof 平台

Flushing Pump Room = Flushing Water Pump Room 沖廁水泵房

HR = Hose Reel 消防喉轆 Kitchen = Kitchen 廚房

Lift = Lift 升降機

Lobby = Lift Lobby 升降機大堂

Lift Machine Room = Lift Machine Room 升降機機房

Living = Living Room 客廳

Master Bedroom = Master Bedroom 主人睡房

PD = Pipe Duct 管道槽

Pipe Duct Room = Pipe Duct Room 管道槽房

Platform = Platform 平台

Potable Pump Room = Potable Water Pump Room 食用水泵房

Refuse = Refuse Storage / Material Recovery Room 垃圾及物料回收房

Roof = Roof 天台

Sink = Sink 洗滌盆

Store = Store 儲物房

Study = Study Room 書房

Tel = Telephone Duct 電話線槽

Top of BW = Top of Bay Window 下層窗台頂

 $U = Up \perp$

UP = Utility Platform 工作平台

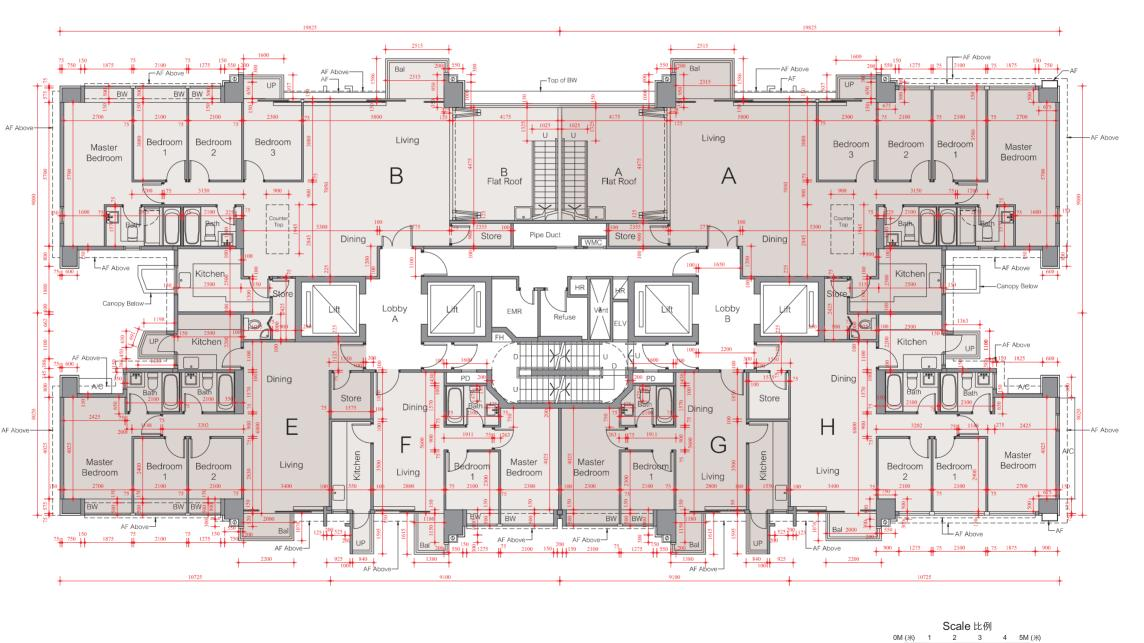
UP Above = Utility Platform Above 上層工作平台

Vent = Vent Duct 通風槽

Void = Void 中空

Tower 2 第二座 27/F 27樓





Tower 2 第二座 Roof 天台

Note:

- 1. The internal areas of the residential properties on the upper floors will generally be slightly larger than those on the lower floors because of the reducing thickness of the structural walls on the upper floors.
- 2. The dimensions in the floor plans are all structural dimensions in millimetre.

備註:

- 1. 因住宅物業的較高樓層的結構牆的厚度遞減,較高樓層的內部面積,一般比較低樓層的內部面積稍大。
- 2. 平面圖之尺規所列數字為以毫米標示之建築結構尺寸。

LEGEND 圖例

A/C = Air Conditioner Platform 空調機平台

A/C Above = Air Conditioner Platform Above 上層空調機平台

AF = Architectural Feature 建築裝飾

AF Above = Architectural Feature Above 上層建築裝飾

Bal = Balcony 露台

Bal Above = Balcony Above 上層露台

Bal Below = Balcony Below 下層露台

Bath = Bathroom 浴室

BL Above = Building Line Above 上層建築

BW = Bay Window 窗台

BW Above = Bay Window Above 上層窗台

Bedroom = Bedroom 睡房

Canopy Below = Canopy Below 下層簷篷

CABD Room = Communal Aerial Broadcast Distribution Room 公共天線系統房

Counter Top = Counter Top 檯面

 $D = Down \top$

Dining = Dining Room 飯廳

Dog House = Mechanical & Electrical Services Duct connecting to the Floor Below 連接下層的機電設施管道

ELV = Extra Low Voltage Duct / Cabinet 低電壓管道/箱

EMR = Electricity Meter Room 電錶房

Exhaust Fan Room = Exhaust Fan Room 抽氣扇機房

FH = Fire Hydrant 消防栓

Flat Roof = Flat Roof 平台

Flushing Pump Room = Flushing Water Pump Room 沖廁水泵房

HR = Hose Reel 消防喉轆 Kitchen = Kitchen 廚房

Lift = Lift 升降機

Lobby = Lift Lobby 升降機大堂

Lift Machine Room = Lift Machine Room 升降機機房

Living = Living Room 客廳

Master Bedroom = Master Bedroom 主人睡房

PD = Pipe Duct 管道槽

Pipe Duct Room = Pipe Duct Room 管道槽房

Platform = Platform 平台

Potable Pump Room = Potable Water Pump Room 食用水泵房

Refuse = Refuse Storage / Material Recovery Room 垃圾及物料回收房

Roof = Roof 天台

Sink = Sink 洗滌盆

Store = Store 儲物房

Study = Study Room 書房

Tel = Telephone Duct 電話線槽

Top of BW = Top of Bay Window 下層窗台頂

 $U = Up \perp$

UP = Utility Platform 工作平台

UP Above = Utility Platform Above 上層工作平台

Vent = Vent Duct 通風槽

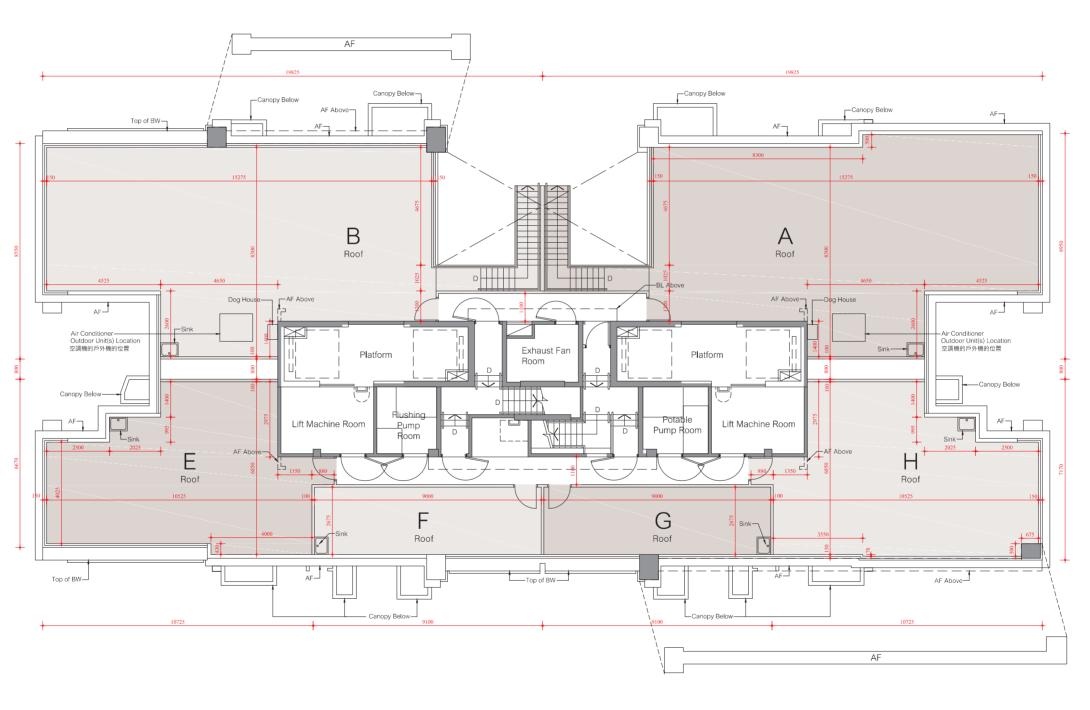
Void = Void 中空

Floor plans of residential properties in the development

發展項目的住宅物業的樓面平面圖

Tower 2 第二座 Roof 天台







Tower 3 第三座 2/F 2樓

	Unit 單位									
Description 描述	A	В	С	D	E	F	G	Н		
Floor-to-floor height (refer to the height between the top surface of the structural slab of a floor and the top surface of the structural slab of its immediate upper floor) of each residential property 每個住宅物業的層與層之間的高度(指該樓層之石屎地台面與上一層石屎地台面之高度距離)	2.90m (米)									
The thickness of the floor slabs (excluding plaster) of each residential property 每個住宅物業的樓板的厚度 (不包括灰泥)	135mm(毫米)							125mm(毫米) 135mm(毫米) 150mm(毫米) 185mm(毫米)		

Note:

- 1. The internal areas of the residential properties on the upper floors will generally be slightly larger than those on the lower floors because of the reducing thickness of the structural walls on the upper floors.
- 2. The dimensions in the floor plans are all structural dimensions in millimetre.

備註:

- 1. 因住宅物業的較高樓層的結構牆的厚度遞減,較高樓層的內部面積,一般比較低樓層的內部面積稍大。
- 2. 平面圖之尺規所列數字為以毫米標示之建築結構尺寸。

LEGEND 圖例

A/C = Air Conditioner Platform 空調機平台

A/C Above = Air Conditioner Platform Above 上層空調機平台

AF = Architectural Feature 建築裝飾

AF Above = Architectural Feature Above 上層建築裝飾

Bal = Balcony 露台

Bal Above = Balcony Above 上層露台

Bal Below = Balcony Below 下層露台

Bath = Bathroom 浴室

BL Above = Building Line Above 上層建築

BW = Bay Window 窗台

BW Above = Bay Window Above 上層窗台

Bedroom = Bedroom 睡房

Canopy Below = Canopy Below 下層簷篷

CABD Room = Communal Aerial Broadcast Distribution Room 公共天線系統房

Counter Top = Counter Top 檯面

 $D = Down \top$

Dining = Dining Room 飯廳

Dog House = Mechanical & Electrical Services Duct connecting to the Floor Below 連接下層的機電設施管道

ELV = Extra Low Voltage Duct / Cabinet 低電壓管道/箱

EMR = Electricity Meter Room 電錶房

Exhaust Fan Room = Exhaust Fan Room 抽氣扇機房

FH = Fire Hydrant 消防栓

Flat Roof = Flat Roof 平台

Flushing Pump Room = Flushing Water Pump Room 沖廁水泵房

HR = Hose Reel 消防喉轆 Kitchen = Kitchen 廚房

Lift = Lift 升降機

Lobby = Lift Lobby 升降機大堂

Lift Machine Room = Lift Machine Room 升降機機房

Living = Living Room 客廳

Master Bedroom = Master Bedroom 主人睡房

PD = Pipe Duct 管道槽

Pipe Duct Room = Pipe Duct Room 管道槽房

Platform = Platform 平台

Potable Pump Room = Potable Water Pump Room 食用水泵房

Refuse = Refuse Storage / Material Recovery Room 垃圾及物料回收房

Roof = Roof 天台

Sink = Sink 洗滌盆

Store = Store 儲物房

Study = Study Room 書房

Tel = Telephone Duct 電話線槽

Top of BW = Top of Bay Window 下層窗台頂

 $U = Up \perp$

UP = Utility Platform 工作平台

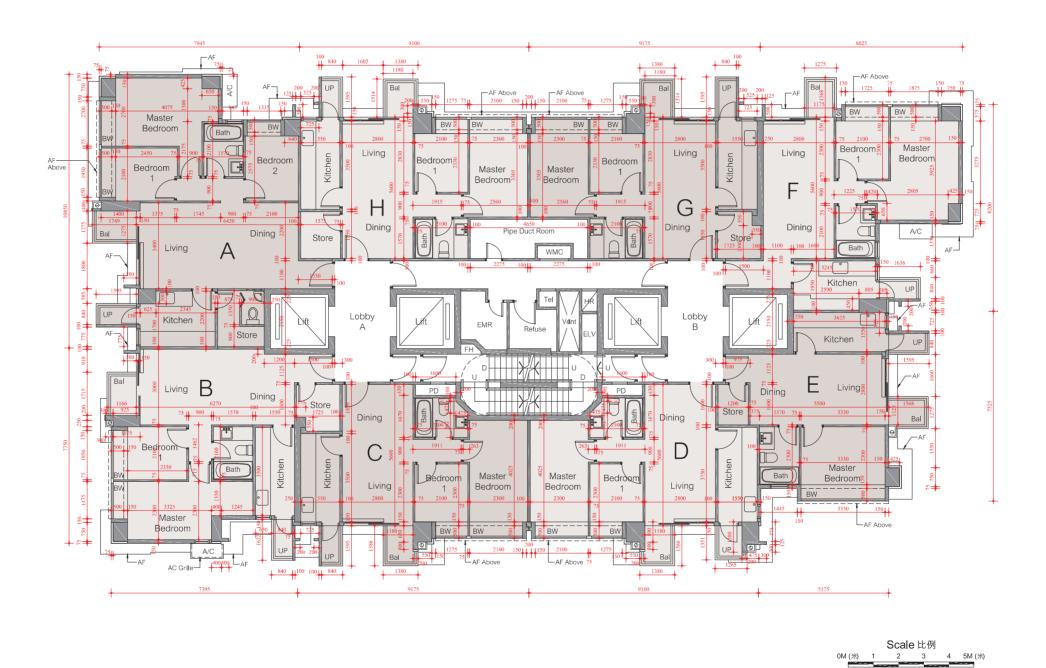
UP Above = Utility Platform Above 上層工作平台

Vent = Vent Duct 通風槽

Void = Void 中空

Tower 3 第三座 2/F 2樓





Tower 3 第三座 3/F-27/F (4/F, 13/F, 14/F & 24/F are omitted) 3樓-27樓 (不設4樓、13樓、14樓及24樓)

- IIIAB	Ibb				Unit	單位					
Description 描述	Floor 樓層	A	В	С	D	Е	F	G	Н		
Floor-to-floor height (refer to the height between the top surface of the structural slab of a floor and the top surface of the structural slab of its immediate upper	3/F-26/F 3樓-26樓		2.90m (米)								
floor) of each residential property 每個住宅物業的層與層之間的高度 (指該樓層之石屎地台面與上一層石屎地台面之高度距離)	27/F 27樓	3.20m(米), 3.24m(米)									
The thickness of the floor slabs (excluding plaster) of each residential property 每個住宅物業的之樓板厚度(不包括	3/F-26/F 3樓-26樓	135mm(毫米) 150mm(毫米) 185mm(毫米)	135mm(毫米) 150mm(毫米) 185mm(毫米)	125mm(毫米) 135mm(毫米) 150mm(毫米) 185mm(毫米)	125mm(毫米) 135mm(毫米) 150mm(毫米) 185mm(毫米)	125mm(毫米) 135mm(毫米) 150mm(毫米) 185mm(毫米)	135mm(毫米) 150mm(毫米) 185mm(毫米)	125mm(毫米) 135mm(毫米) 150mm(毫米) 185mm(毫米)	125mm(毫米) 135mm(毫米) 150mm(毫米) 185mm(毫米)		
灰泥)	27/F 27樓			135mm(毫米) :	,150mm(毫米)	,185mm(毫米)	,200mm(毫米)				

Note:

- 1. The internal areas of the residential properties on the upper floors will generally be slightly larger than those on the lower floors because of the reducing thickness of the structural walls on the upper floors.
- 2. The dimensions in the floor plans are all structural dimensions in millimetre.

備註:

- 1. 因住宅物業的較高樓層的結構牆的厚度遞減,較高樓層的內部面積,一般比較低樓層的內部面積稍大。
- 2. 平面圖之尺規所列數字為以毫米標示之建築結構尺寸。

LEGEND 圖例

A/C = Air Conditioner Platform 空調機平台

A/C Above = Air Conditioner Platform Above 上層空調機平台

AF = Architectural Feature 建築裝飾

AF Above = Architectural Feature Above 上層建築裝飾

Bal = Balcony 露台

Bal Above = Balcony Above 上層露台

Bal Below = Balcony Below 下層露台

Bath = Bathroom 浴室

BL Above = Building Line Above 上層建築

BW = Bay Window 窗台

BW Above = Bay Window Above 上層窗台

Bedroom = Bedroom 睡房

Canopy Below = Canopy Below 下層簷篷

CABD Room = Communal Aerial Broadcast Distribution Room 公共天線系統房

Counter Top = Counter Top 檯面

 $D = Down \top$

Dining = Dining Room 飯廳

Dog House = Mechanical & Electrical Services Duct connecting to the Floor Below 連接下層的機電設施管道

ELV = Extra Low Voltage Duct / Cabinet 低電壓管道/箱

EMR = Electricity Meter Room 電錶房

Exhaust Fan Room = Exhaust Fan Room 抽氣扇機房

FH = Fire Hydrant 消防栓

Flat Roof = Flat Roof 平台

Flushing Pump Room = Flushing Water Pump Room 沖廁水泵房

HR = Hose Reel 消防喉轆 Kitchen = Kitchen 廚房

Lift = Lift 升降機

Lobby = Lift Lobby 升降機大堂

Lift Machine Room = Lift Machine Room 升降機機房

Living = Living Room 客廳

Master Bedroom = Master Bedroom 主人睡房

PD = Pipe Duct 管道槽

Pipe Duct Room = Pipe Duct Room 管道槽房

Platform = Platform 平台

Potable Pump Room = Potable Water Pump Room 食用水泵房

Refuse = Refuse Storage / Material Recovery Room 垃圾及物料回收房

Roof = Roof 天台

Sink = Sink 洗滌盆

Store = Store 儲物房

Study = Study Room 書房

Tel = Telephone Duct 電話線槽

Top of BW = Top of Bay Window 下層窗台頂

 $U = Up \perp$

UP = Utility Platform 工作平台

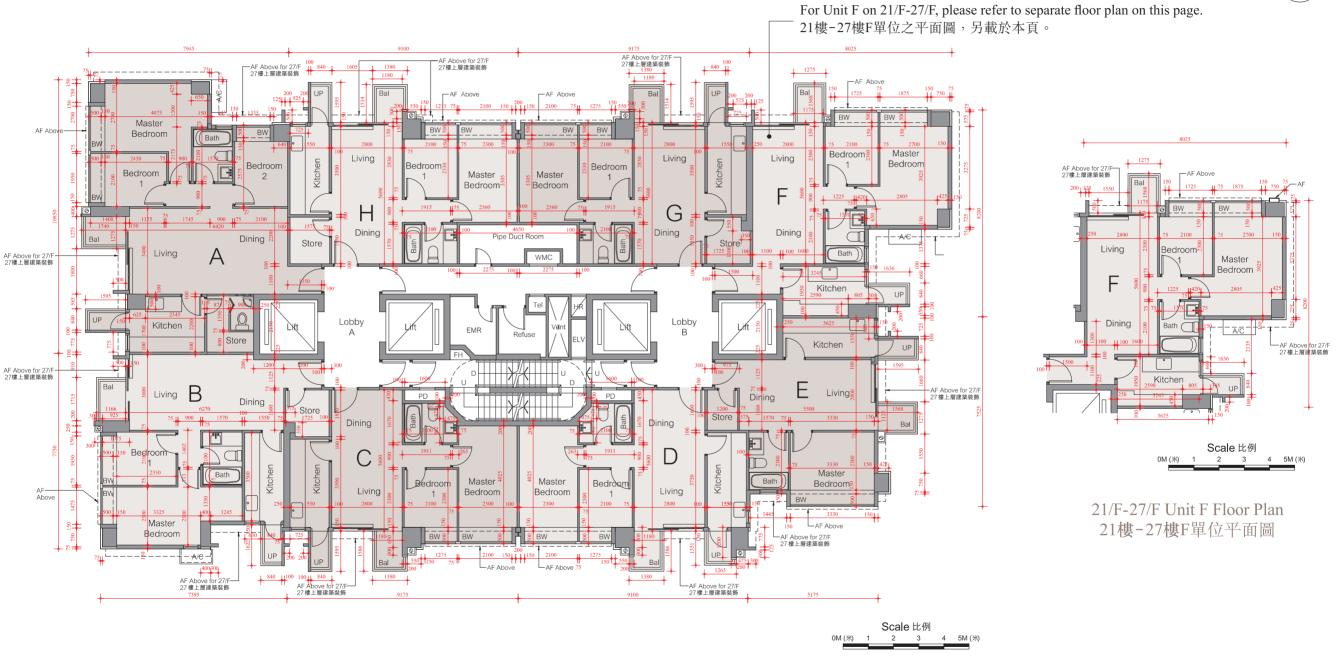
UP Above = Utility Platform Above 上層工作平台

Vent = Vent Duct 通風槽

Void = Void 中空

Tower 3 第三座 3/F-27/F (4/F, 13/F, 14/F & 24/F are omitted) (不設4樓、13樓、14樓及24樓)





Tower 3 第三座 Roof 天台

Note:

- 1. The internal areas of the residential properties on the upper floors will generally be slightly larger than those on the lower floors because of the reducing thickness of the structural walls on the upper floors.
- 2. The dimensions in the floor plans are all structural dimensions in millimetre.

備註:

- 1. 因住宅物業的較高樓層的結構牆的厚度遞減,較高樓層的內部面積,一般比較低樓層的內部面積稍大。
- 2. 平面圖之尺規所列數字為以毫米標示之建築結構尺寸。

LEGEND 圖例

A/C = Air Conditioner Platform 空調機平台

A/C Above = Air Conditioner Platform Above 上層空調機平台

AF = Architectural Feature 建築裝飾

AF Above = Architectural Feature Above 上層建築裝飾

Bal = Balcony 露台

Bal Above = Balcony Above 上層露台

Bal Below = Balcony Below 下層露台

Bath = Bathroom 浴室

BL Above = Building Line Above 上層建築

BW = Bay Window 窗台

BW Above = Bay Window Above 上層窗台

Bedroom = Bedroom 睡房

Canopy Below = Canopy Below 下層簷篷

CABD Room = Communal Aerial Broadcast Distribution Room 公共天線系統房

Counter Top = Counter Top 檯面

 $D = Down \top$

Dining = Dining Room 飯廳

Dog House = Mechanical & Electrical Services Duct connecting to the Floor Below 連接下層的機電設施管道

ELV = Extra Low Voltage Duct / Cabinet 低電壓管道/箱

EMR = Electricity Meter Room 電錶房

Exhaust Fan Room = Exhaust Fan Room 抽氣扇機房

FH = Fire Hydrant 消防栓

Flat Roof = Flat Roof 平台

Flushing Pump Room = Flushing Water Pump Room 沖廁水泵房

HR = Hose Reel 消防喉轆 Kitchen = Kitchen 廚房

Lift = Lift 升降機

Lobby = Lift Lobby 升降機大堂

Lift Machine Room = Lift Machine Room 升降機機房

Living = Living Room 客廳

Master Bedroom = Master Bedroom 主人睡房

PD = Pipe Duct 管道槽

Pipe Duct Room = Pipe Duct Room 管道槽房

Platform = Platform 平台

Potable Pump Room = Potable Water Pump Room 食用水泵房

Refuse = Refuse Storage / Material Recovery Room 垃圾及物料回收房

Roof = Roof 天台

Sink = Sink 洗滌盆

Store = Store 儲物房

Study = Study Room 書房

Tel = Telephone Duct 電話線槽

Top of BW = Top of Bay Window 下層窗台頂

 $U = Up \perp$

UP = Utility Platform 工作平台

UP Above = Utility Platform Above 上層工作平台

Vent = Vent Duct 通風槽

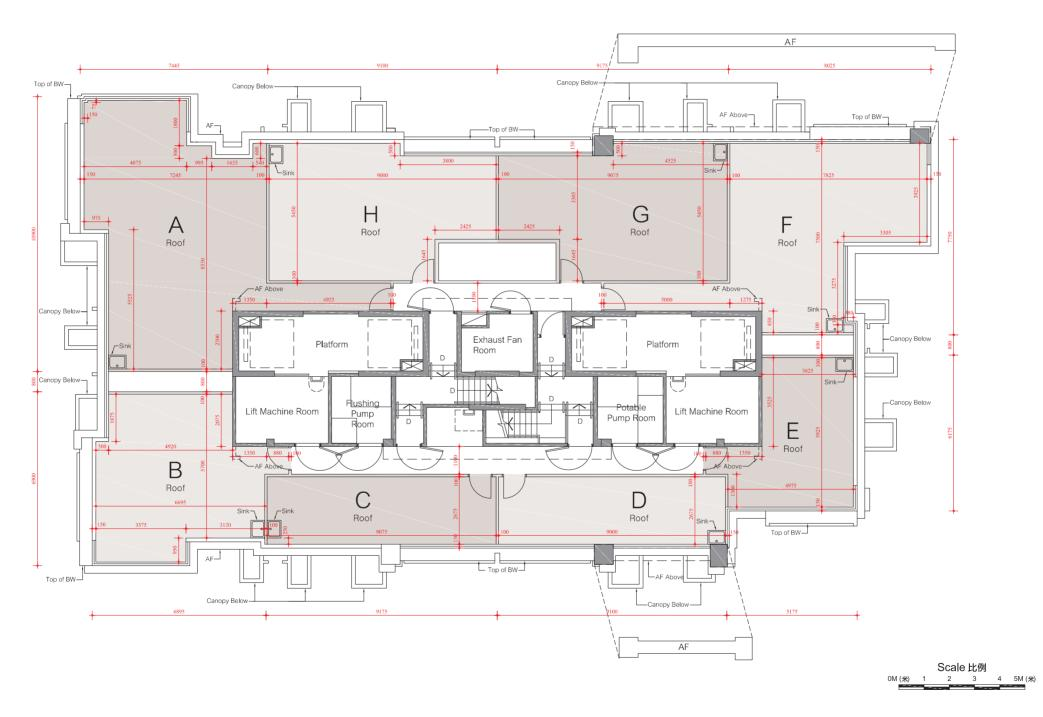
Void = Void 中空

Floor plans of residential properties in the development

發展項目的住宅物業的樓面平面圖

Tower 3 第三座 Roof 天台





Tower 5 第五座 2/F 2樓

Description 描述	Unit 單位							
	A	В	С	D	E	F	G	
Floor-to-floor height (refer to the height between the top surface of the structural slab of a floor and the top surface of the structural slab of its immediate upper floor) of each residential property 每個住宅物業的層與層之間的高度(指該樓層之石屎地台面與上一層石屎地台面之高度距離)				2.90m (米)				
The thickness of the floor slabs (excluding plaster) of each residential property 每個住宅物業的樓板的厚度 (不包括灰泥)	135mm(毫米) 150mm(毫米) 185mm(毫米)	125mm(毫米) 135mm(毫米) 150mm(毫米) 185mm(毫米)	125mm(毫米) 135mm(毫米) 150mm(毫米) 185mm(毫米)	135mm(毫米) 150mm(毫米) 185mm(毫米) 225mm(毫米)	135mm(毫米) 150mm(毫米) 185mm(毫米)	125mm(毫米) 135mm(毫米) 150mm(毫米) 185mm(毫米)	135mm(毫米) 150mm(毫米) 185mm(毫米)	

Note:

- 1. The internal areas of the residential properties on the upper floors will generally be slightly larger than those on the lower floors because of the reducing thickness of the structural walls on the upper floors.
- 2. The dimensions in the floor plans are all structural dimensions in millimetre.

備註:

- 1. 因住宅物業的較高樓層的結構牆的厚度遞減,較高樓層的內部面積,一般比較低樓層的內部面積稍大。
- 2. 平面圖之尺規所列數字為以毫米標示之建築結構尺寸。

LEGEND 圖例

A/C = Air Conditioner Platform 空調機平台

A/C Above = Air Conditioner Platform Above 上層空調機平台

AF = Architectural Feature 建築裝飾

AF Above = Architectural Feature Above 上層建築裝飾

Bal = Balcony 露台

Bal Above = Balcony Above 上層露台

Bal Below = Balcony Below 下層露台

Bath = Bathroom 浴室

BL Above = Building Line Above 上層建築

BW = Bay Window 窗台

BW Above = Bay Window Above 上層窗台

Bedroom = Bedroom 睡房

Canopy Below = Canopy Below 下層簷篷

CABD Room = Communal Aerial Broadcast Distribution Room 公共天線系統房

Counter Top = Counter Top 檯面

 $D = Down \top$

Dining = Dining Room 飯廳

Dog House = Mechanical & Electrical Services Duct connecting to the Floor Below 連接下層的機電設施管道

ELV = Extra Low Voltage Duct / Cabinet 低電壓管道/箱

EMR = Electricity Meter Room 電錶房

Exhaust Fan Room = Exhaust Fan Room 抽氣扇機房

FH = Fire Hydrant 消防栓

Flat Roof = Flat Roof 平台

Flushing Pump Room = Flushing Water Pump Room 沖廁水泵房

HR = Hose Reel 消防喉轆

Kitchen = Kitchen 廚房

Lift = Lift 升降機

Lobby = Lift Lobby 升降機大堂

Lift Machine Room = Lift Machine Room 升降機機房

Living = Living Room 客廳

Master Bedroom = Master Bedroom 主人睡房

PD = Pipe Duct 管道槽

Pipe Duct Room = Pipe Duct Room 管道槽房

Platform = Platform 平台

Potable Pump Room = Potable Water Pump Room 食用水泵房

Refuse = Refuse Storage / Material Recovery Room 垃圾及物料回收房

Roof = Roof 天台

Sink = Sink 洗滌盆

Store = Store 儲物房

Study = Study Room 書房

Tel = Telephone Duct 電話線槽

Top of BW = Top of Bay Window 下層窗台頂

 $U = Up \perp$

UP = Utility Platform 工作平台

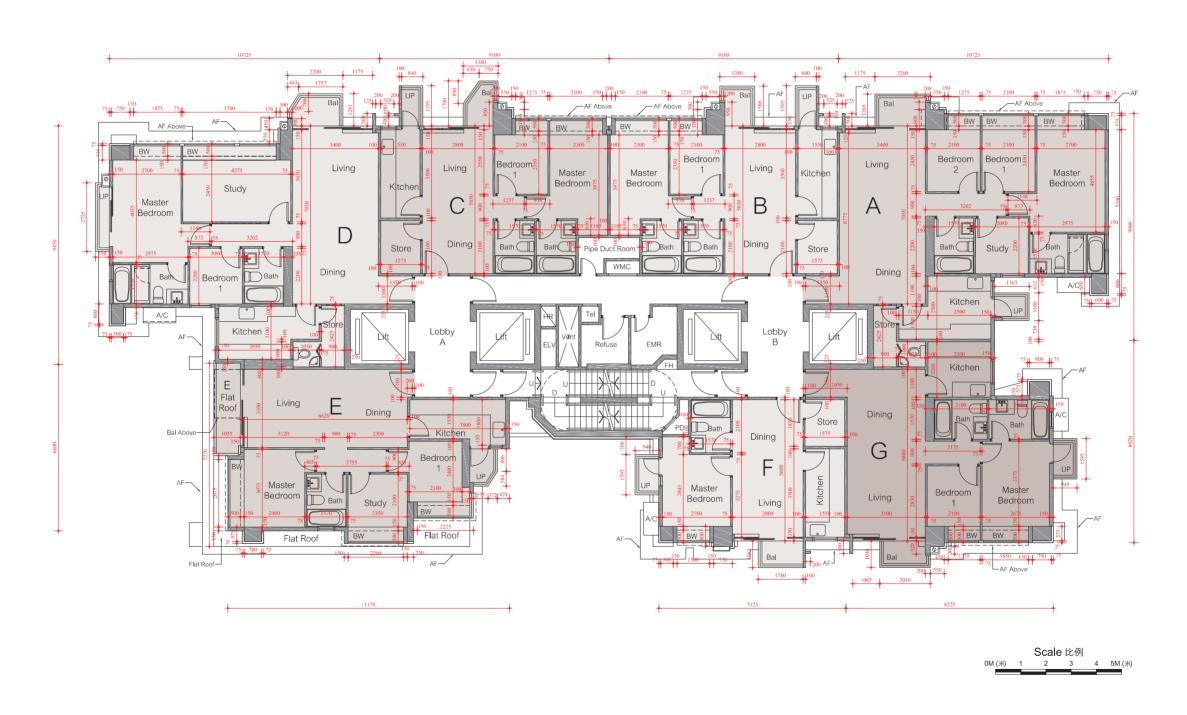
UP Above = Utility Platform Above 上層工作平台

Vent = Vent Duct 通風槽

Void = Void 中空

Tower 5 第五座 2/F 2樓





Tower 5 第五座 3/F-22/F (4/F, 13/F & 14/F are omitted) 3樓-22樓 (不設4樓、13樓及14樓)

Description 描述	Unit 單位							
	A	В	С	D	E	F	G	
Floor-to-floor height (refer to the height between the top surface of the structural slab of a floor and the top surface of the structural slab of its immediate upper floor) of each residential property 每個住宅物業的層與層之間的高度(指該樓層之石屎地台面與上一層石屎地台面之高度距離)				2.90m (米)				
The thickness of the floor slabs (excluding plaster) of each residential property 每個住宅物業的樓板的厚度 (不包括灰泥)	135mm(毫米) 150mm(毫米) 185mm(毫米)	125mm(毫米) 135mm(毫米) 150mm(毫米) 185mm(毫米)	125mm(毫米) 135mm(毫米) 150mm(毫米) 185mm(毫米)	135mm(毫米) 150mm(毫米) 185mm(毫米) 225mm(毫米)	135mm(毫米) 150mm(毫米) 185mm(毫米)	125mm(毫米) 135mm(毫米) 150mm(毫米) 185mm(毫米)	135mm(毫米) 150mm(毫米) 185mm(毫米)	

Note:

- 1. The internal areas of the residential properties on the upper floors will generally be slightly larger than those on the lower floors because of the reducing thickness of the structural walls on the upper floors.
- 2. The dimensions in the floor plans are all structural dimensions in millimetre.

備註:

- 1. 因住宅物業的較高樓層的結構牆的厚度遞減,較高樓層的內部面積,一般比較低樓層的內部面積稍大。
- 2. 平面圖之尺規所列數字為以毫米標示之建築結構尺寸。

LEGEND 圖例

A/C = Air Conditioner Platform 空調機平台

A/C Above = Air Conditioner Platform Above 上層空調機平台

AF = Architectural Feature 建築裝飾

AF Above = Architectural Feature Above 上層建築裝飾

Bal = Balcony 露台

Bal Above = Balcony Above 上層露台

Bal Below = Balcony Below 下層露台

Bath = Bathroom 浴室

BL Above = Building Line Above 上層建築

BW = Bay Window 窗台

BW Above = Bay Window Above 上層窗台

Bedroom = Bedroom 睡房

Canopy Below = Canopy Below 下層簷篷

CABD Room = Communal Aerial Broadcast Distribution Room 公共天線系統房

Counter Top = Counter Top 檯面

 $D = Down \top$

Dining = Dining Room 飯廳

Dog House = Mechanical & Electrical Services Duct connecting to the Floor Below 連接下層的機電設施管道

ELV = Extra Low Voltage Duct / Cabinet 低電壓管道/箱

EMR = Electricity Meter Room 電錶房

Exhaust Fan Room = Exhaust Fan Room 抽氣扇機房

FH = Fire Hydrant 消防栓

Flat Roof = Flat Roof 平台

Flushing Pump Room = Flushing Water Pump Room 沖廁水泵房

HR = Hose Reel 消防喉轆

Kitchen = Kitchen 廚房

Lift = Lift 升降機

Lobby = Lift Lobby 升降機大堂

Lift Machine Room = Lift Machine Room 升降機機房

Living = Living Room 客廳

Master Bedroom = Master Bedroom 主人睡房

PD = Pipe Duct 管道槽

Pipe Duct Room = Pipe Duct Room 管道槽房

Platform = Platform 平台

Potable Pump Room = Potable Water Pump Room 食用水泵房

Refuse = Refuse Storage / Material Recovery Room 垃圾及物料回收房

Roof = Roof 天台

Sink = Sink 洗滌盆

Store = Store 儲物房

Study = Study Room 書房

Tel = Telephone Duct 電話線槽

Top of BW = Top of Bay Window 下層窗台頂

 $U = Up \perp$

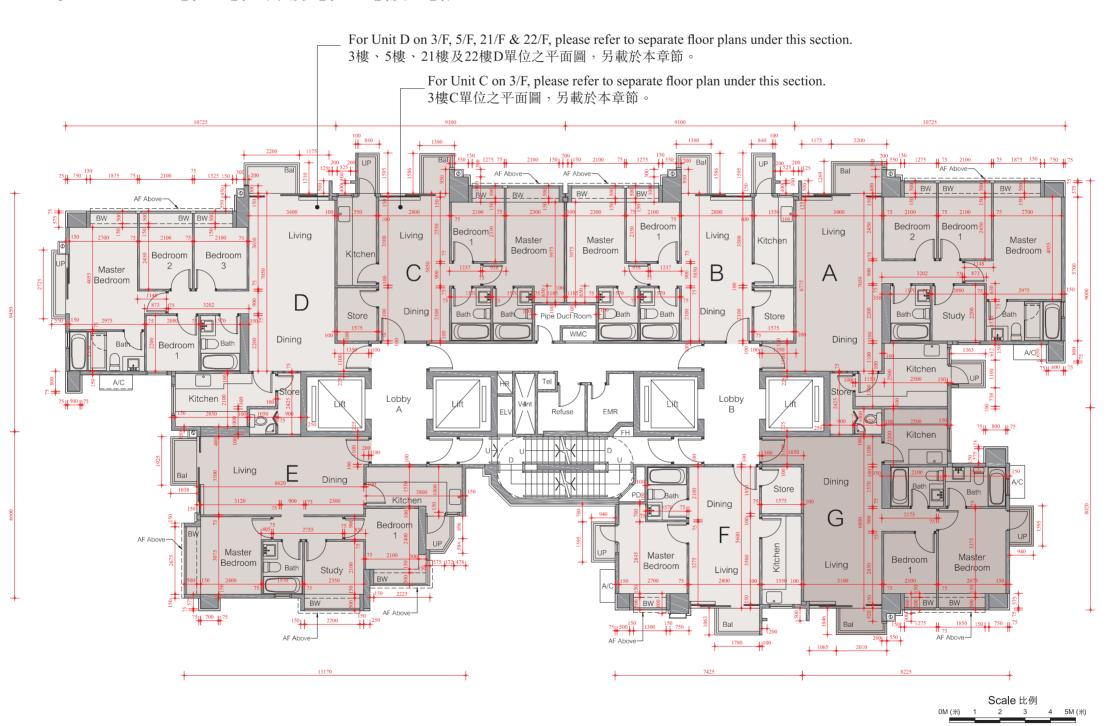
UP = Utility Platform 工作平台

UP Above = Utility Platform Above 上層工作平台

Vent = Vent Duct 通風槽

Void = Void 中空

Tower 5 第五座 3/F-22/F (4/F, 13/F & 14/F are omitted) 3樓-22樓 (不設4樓、13樓及14樓)





Tower 5 第五座 3/F Unit C, 3/F Unit D & 5/F Unit D 3樓C單位, 3樓D單位及5樓D單位

Note:

- 1. The internal areas of the residential properties on the upper floors will generally be slightly larger than those on the lower floors because of the reducing thickness of the structural walls on the upper floors.
- 2. The dimensions in the floor plans are all structural dimensions in millimetre.

備註

- 1. 因住宅物業的較高樓層的結構牆的厚度遞減,較高樓層的內部面積,一般比較低樓層的內部面積稍大。
- 2. 平面圖之尺規所列數字為以毫米標示之建築結構尺寸。

LEGEND 圖例

A/C = Air Conditioner Platform 空調機平台

A/C Above = Air Conditioner Platform Above 上層空調機平台

AF = Architectural Feature 建築裝飾

AF Above = Architectural Feature Above 上層建築裝飾

Bal = Balcony 露台

Bal Above = Balcony Above 上層露台

Bal Below = Balcony Below 下層露台

Bath = Bathroom 浴室

BL Above = Building Line Above 上層建築

BW = Bay Window 窗台

BW Above = Bay Window Above 上層窗台

Bedroom = Bedroom 睡房

Canopy Below = Canopy Below 下層簷篷

CABD Room = Communal Aerial Broadcast Distribution Room 公共天線系統房

Counter Top = Counter Top 檯面

 $D = Down \top$

Dining = Dining Room 飯廳

Dog House = Mechanical & Electrical Services Duct connecting to the Floor Below 連接下層的機電設施管道

ELV = Extra Low Voltage Duct / Cabinet 低電壓管道/箱

EMR = Electricity Meter Room 電錶房

Exhaust Fan Room = Exhaust Fan Room 抽氣扇機房

FH = Fire Hydrant 消防栓

Flat Roof = Flat Roof 平台

Flushing Pump Room = Flushing Water Pump Room 沖廁水泵房

HR = Hose Reel 消防喉轆 Kitchen = Kitchen 廚房

Lift = Lift 升降機

Lobby = Lift Lobby 升降機大堂

Lift Machine Room = Lift Machine Room 升降機機房

Living = Living Room 客廳

Master Bedroom = Master Bedroom 主人睡房

PD = Pipe Duct 管道槽

Pipe Duct Room = Pipe Duct Room 管道槽房

Platform = Platform 平台

Potable Pump Room = Potable Water Pump Room 食用水泵房

Refuse = Refuse Storage / Material Recovery Room 垃圾及物料回收房

Roof = Roof 天台

Sink = Sink 洗滌盆

Store = Store 儲物房

Study = Study Room 書房

Tel = Telephone Duct 電話線槽

Top of BW = Top of Bay Window 下層窗台頂

 $U = Up \perp$

UP = Utility Platform 工作平台

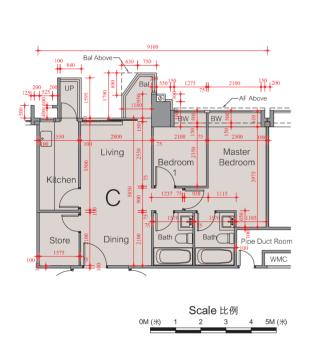
UP Above = Utility Platform Above 上層工作平台

Vent = Vent Duct 通風槽

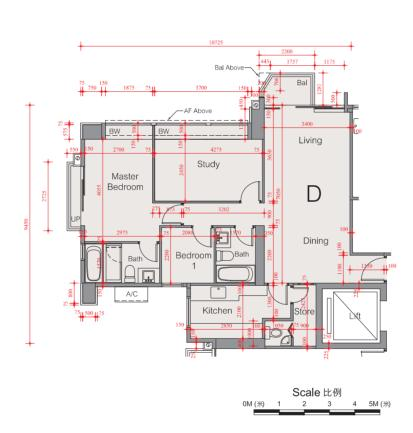
Void = Void 中空

Tower 5 第五座 3/F Unit C, 3/F Unit D & 5/F Unit D 3樓C單位, 3樓D單位及5樓D單位

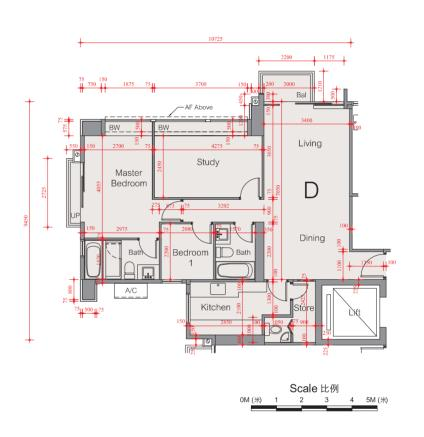








3/F Unit D Floor Plan 3樓D單位平面圖



5/F Unit D Floor Plan 5樓D單位平面圖

Tower 5 第五座 21/F Unit D & 22/F Unit D 21樓D單位及22樓D單位

Note:

- 1. The internal areas of the residential properties on the upper floors will generally be slightly larger than those on the lower floors because of the reducing thickness of the structural walls on the upper floors.
- 2. The dimensions in the floor plans are all structural dimensions in millimetre.

備註:

- 1. 因住宅物業的較高樓層的結構牆的厚度遞減,較高樓層的內部面積,一般比較低樓層的內部面積稍大。
- 2. 平面圖之尺規所列數字為以毫米標示之建築結構尺寸。

LEGEND 圖例

A/C = Air Conditioner Platform 空調機平台

A/C Above = Air Conditioner Platform Above 上層空調機平台

AF = Architectural Feature 建築裝飾

AF Above = Architectural Feature Above 上層建築裝飾

Bal = Balcony 露台

Bal Above = Balcony Above 上層露台

Bal Below = Balcony Below 下層露台

Bath = Bathroom 浴室

BL Above = Building Line Above 上層建築

BW = Bay Window 窗台

BW Above = Bay Window Above 上層窗台

Bedroom = Bedroom 睡房

Canopy Below = Canopy Below 下層簷篷

CABD Room = Communal Aerial Broadcast Distribution Room 公共天線系統房

Counter Top = Counter Top 檯面

 $D = Down \top$

Dining = Dining Room 飯廳

Dog House = Mechanical & Electrical Services Duct connecting to the Floor Below 連接下層的機電設施管道

ELV = Extra Low Voltage Duct / Cabinet 低電壓管道/箱

EMR = Electricity Meter Room 電錶房

Exhaust Fan Room = Exhaust Fan Room 抽氣扇機房

FH = Fire Hydrant 消防栓

Flat Roof = Flat Roof 平台

Flushing Pump Room = Flushing Water Pump Room 沖廁水泵房

HR = Hose Reel 消防喉轆 Kitchen = Kitchen 廚房

Lift = Lift 升降機

Lobby = Lift Lobby 升降機大堂

Lift Machine Room = Lift Machine Room 升降機機房

Living = Living Room 客廳

Master Bedroom = Master Bedroom 主人睡房

PD = Pipe Duct 管道槽

Pipe Duct Room = Pipe Duct Room 管道槽房

Platform = Platform 平台

Potable Pump Room = Potable Water Pump Room 食用水泵房

Refuse = Refuse Storage / Material Recovery Room 垃圾及物料回收房

Roof = Roof 天台

Sink = Sink 洗滌盆

Store = Store 儲物房

Study = Study Room 書房

Tel = Telephone Duct 電話線槽

Top of BW = Top of Bay Window 下層窗台頂

U = Up 上

UP = Utility Platform 工作平台

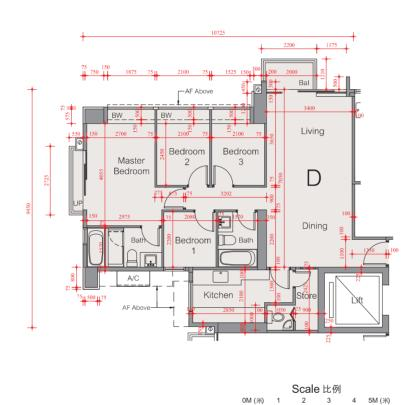
UP Above = Utility Platform Above 上層工作平台

Vent = Vent Duct 通風槽

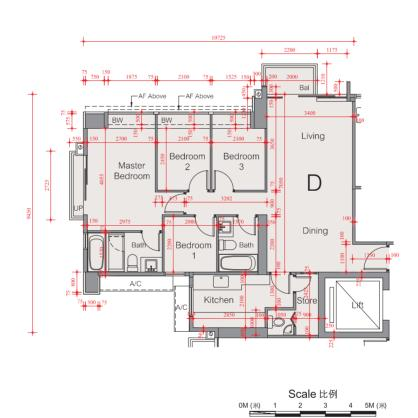
Void = Void 中空

Tower 5 第五座 21/F Unit D & 22/F Unit D 21樓D單位及22樓D單位





21/F Unit D Floor Plan 21樓D單位平面圖



22/F Unit D Floor Plan 22樓D單位平面圖

Tower 5 第五座 23/F-26/F (24/F is omitted) 23樓-26樓 (不設24樓)

Description 描述		Unit 單位						
	Floor 樓層	A	В	С	D	E	F	G
Floor-to-floor height (refer to the height between the top surface of the structural slab of a floor and the top surface of the structural slab of its immediate upper floor) of each residential property 每個住宅物業的層與層之間的高度(指該樓層之石屎地台面與上一層石屎地台面之高度距離)	23/F-26/F 23樓-26樓				2.90m (米)			
The thickness of the floor slabs (excluding plaster) of each residential property 每個住宅物業的樓板的厚度 (不包括灰泥)	23/F-25/F 23樓-25樓	135mm(毫米) 150mm(毫米) 185mm(毫米)	125mm(毫米) 135mm(毫米) 150mm(毫米) 185mm(毫米)	125mm(毫米) 135mm(毫米) 150mm(毫米) 185mm(毫米)	135mm(毫米) 150mm(毫米) 185mm(毫米) 225mm(毫米)	135mm(毫米) 150mm(毫米) 185mm(毫米)	125mm(毫米) 135mm(毫米) 150mm(毫米) 185mm(毫米)	135mm(毫米) 150mm(毫米) 185mm(毫米)
	26/F 26樓	135mm(毫米) 150mm(毫米) 185mm(毫米)	135mm(毫米) 150mm(毫米) 185mm(毫米)	135mm(毫米) 150mm(毫米) 185mm(毫米)	135mm(毫米) 150mm(毫米) 185mm(毫米) 225mm(毫米)	135mm(毫米) 150mm(毫米) 185mm(毫米)	135mm(毫米) 150mm(毫米) 185mm(毫米)	135mm(毫米) 150mm(毫米) 185mm(毫米)

Note:

- 1. The internal areas of the residential properties on the upper floors will generally be slightly larger than those on the lower floors because of the reducing thickness of the structural walls on the upper floors.
- 2. The dimensions in the floor plans are all structural dimensions in millimetre.

備註:

- 1.因住宅物業的較高樓層的結構牆的厚度遞減,較高樓層的內部面積,一般比較低樓層的內部面積稍大。
- 2. 平面圖之尺規所列數字為以毫米標示之建築結構尺寸。

LEGEND 圖例

A/C = Air Conditioner Platform 空調機平台

A/C Above = Air Conditioner Platform Above 上層空調機平台

AF = Architectural Feature 建築裝飾

AF Above = Architectural Feature Above 上層建築裝飾

Bal = Balcony 露台

Bal Above = Balcony Above 上層露台

Bal Below = Balcony Below 下層露台

Bath = Bathroom 浴室

BL Above = Building Line Above 上層建築

BW = Bay Window 窗台

BW Above = Bay Window Above 上層窗台

Bedroom = Bedroom 睡房

Canopy Below = Canopy Below 下層簷篷

CABD Room = Communal Aerial Broadcast Distribution Room 公共天線系統房

Counter Top = Counter Top 檯面

 $D = Down \top$

Dining = Dining Room 飯廳

Dog House = Mechanical & Electrical Services Duct connecting to the Floor Below 連接下層的機電設施管道

ELV = Extra Low Voltage Duct / Cabinet 低電壓管道/箱

EMR = Electricity Meter Room 電錶房

Exhaust Fan Room = Exhaust Fan Room 抽氣扇機房

FH = Fire Hydrant 消防栓

Flat Roof = Flat Roof 平台

Flushing Pump Room = Flushing Water Pump Room 沖廁水泵房

HR = Hose Reel 消防喉轆

Kitchen = Kitchen 廚房

Lift = Lift 升降機

Lobby = Lift Lobby 升降機大堂

Lift Machine Room = Lift Machine Room 升降機機房

Living = Living Room 客廳

Master Bedroom = Master Bedroom 主人睡房

PD = Pipe Duct 管道槽

Pipe Duct Room = Pipe Duct Room 管道槽房

Platform = Platform 平台

Potable Pump Room = Potable Water Pump Room 食用水泵房

Refuse = Refuse Storage / Material Recovery Room 垃圾及物料回收房

Roof = Roof 天台

Sink = Sink 洗滌盆

Store = Store 儲物房

Study = Study Room 書房

Tel = Telephone Duct 電話線槽

Top of BW = Top of Bay Window 下層窗台頂

 $U = Up \perp$

UP = Utility Platform 工作平台

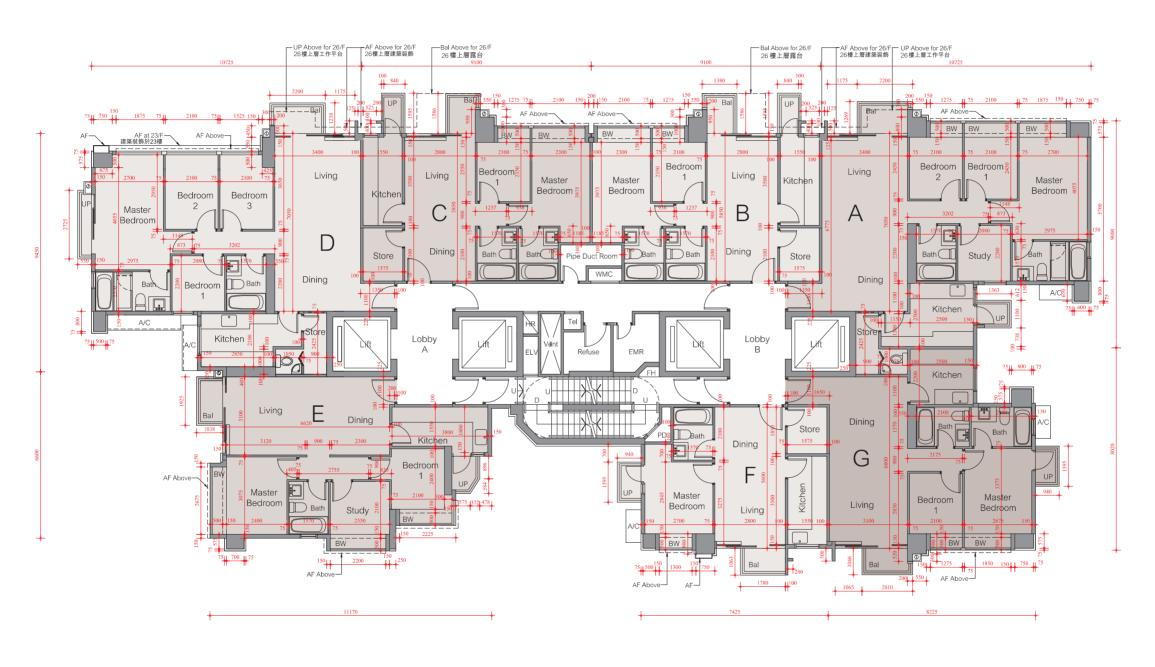
UP Above = Utility Platform Above 上層工作平台

Vent = Vent Duct 通風槽

Void = Void 中空

Tower 5 第五座 23/F-26/F (24/F is omitted) (不設24樓)







Tower 5 第五座 27/F 27樓

THAT I HAD	Unit 單位						
Description 描述	A	В	E	F	G		
Floor-to-floor height (refer to the height between the top surface of the structural slab of a floor and the top surface of the structural slab of its immediate upper floor) of each residential property 每個住宅物業的層與層之間的高度(指該樓層之石屎地台面與上一層石屎地台面之高度距離)	3.20m(米),3.24m(米)						
The thickness of the floor slabs (excluding plaster) of each residential property 每個住宅物業的樓板的厚度 (不包括灰泥)	135mm(毫米) 150mm(毫米) 175mm(毫米) 185mm(毫米) 200mm(毫米) 250mm(毫米)	135mm(毫米) 150mm(毫米) 175mm(毫米) 185mm(毫米) 200mm(毫米) 250mm(毫米)	135mm(毫米) 150mm(毫米) 185mm(毫米) 200mm(毫米)	135mm(毫米) 150mm(毫米) 185mm(毫米) 200mm(毫米)	135mm(毫米) 150mm(毫米) 185mm(毫米) 200mm(毫米)		

Note:

- 1. The internal areas of the residential properties on the upper floors will generally be slightly larger than those on the lower floors because of the reducing thickness of the structural walls on the upper floors.
- 2. The dimensions in the floor plans are all structural dimensions in millimetre.

備註:

- 1. 因住宅物業的較高樓層的結構牆的厚度遞減,較高樓層的內部面積,一般比較低樓層的內部面積稍大。
- 2. 平面圖之尺規所列數字為以毫米標示之建築結構尺寸。

LEGEND 圖例

A/C = Air Conditioner Platform 空調機平台

A/C Above = Air Conditioner Platform Above 上層空調機平台

AF = Architectural Feature 建築裝飾

AF Above = Architectural Feature Above 上層建築裝飾

Bal = Balcony 露台

Bal Above = Balcony Above 上層露台

Bal Below = Balcony Below 下層露台

Bath = Bathroom 浴室

BL Above = Building Line Above 上層建築

BW = Bay Window 窗台

BW Above = Bay Window Above 上層窗台

Bedroom = Bedroom 睡房

Canopy Below = Canopy Below 下層簷篷

CABD Room = Communal Aerial Broadcast Distribution Room 公共天線系統房

Counter Top = Counter Top 檯面

 $D = Down \top$

Dining = Dining Room 飯廳

Dog House = Mechanical & Electrical Services Duct connecting to the Floor Below 連接下層的機電設施管道

ELV = Extra Low Voltage Duct / Cabinet 低電壓管道/箱

EMR = Electricity Meter Room 電錶房

Exhaust Fan Room = Exhaust Fan Room 抽氣扇機房

FH = Fire Hydrant 消防栓

Flat Roof = Flat Roof 平台

Flushing Pump Room = Flushing Water Pump Room 沖廁水泵房

HR = Hose Reel 消防喉轆

Kitchen = Kitchen 廚房

Lift = Lift 升降機

Lobby = Lift Lobby 升降機大堂

Lift Machine Room = Lift Machine Room 升降機機房

Living = Living Room 客廳

Master Bedroom = Master Bedroom 主人睡房

PD = Pipe Duct 管道槽

Pipe Duct Room = Pipe Duct Room 管道槽房

Platform = Platform 平台

Potable Pump Room = Potable Water Pump Room 食用水泵房

Refuse = Refuse Storage / Material Recovery Room 垃圾及物料回收房

Roof = Roof 天台

Sink = Sink 洗滌盆

Store = Store 儲物房

Study = Study Room 書房

Tel = Telephone Duct 電話線槽

Top of BW = Top of Bay Window 下層窗台頂

 $U = Up \perp$

UP = Utility Platform 工作平台

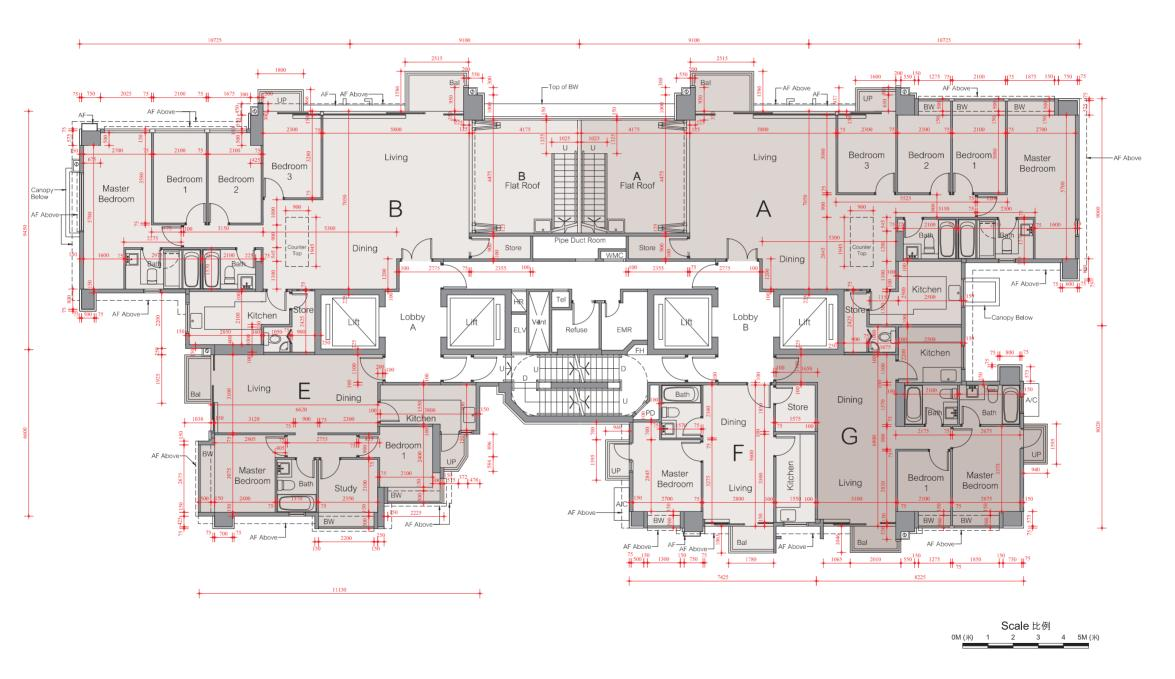
UP Above = Utility Platform Above 上層工作平台

Vent = Vent Duct 通風槽

Void = Void 中空

Tower 5 第五座 27/F 27樓





Tower 5 第五座 Roof 天台

Note:

- 1. The internal areas of the residential properties on the upper floors will generally be slightly larger than those on the lower floors because of the reducing thickness of the structural walls on the upper floors.
- 2. The dimensions in the floor plans are all structural dimensions in millimetre.

備註:

- 1. 因住宅物業的較高樓層的結構牆的厚度遞減,較高樓層的內部面積,一般比較低樓層的內部面積稍大。
- 2. 平面圖之尺規所列數字為以毫米標示之建築結構尺寸。

LEGEND 圖例

A/C = Air Conditioner Platform 空調機平台

A/C Above = Air Conditioner Platform Above 上層空調機平台

AF = Architectural Feature 建築裝飾

AF Above = Architectural Feature Above 上層建築裝飾

Bal = Balcony 露台

Bal Above = Balcony Above 上層露台

Bal Below = Balcony Below 下層露台

Bath = Bathroom 浴室

BL Above = Building Line Above 上層建築

BW = Bay Window 窗台

BW Above = Bay Window Above 上層窗台

Bedroom = Bedroom 睡房

Canopy Below = Canopy Below 下層簷篷

CABD Room = Communal Aerial Broadcast Distribution Room 公共天線系統房

Counter Top = Counter Top 檯面

 $D = Down \top$

Dining = Dining Room 飯廳

Dog House = Mechanical & Electrical Services Duct connecting to the Floor Below 連接下層的機電設施管道

ELV = Extra Low Voltage Duct / Cabinet 低電壓管道/箱

EMR = Electricity Meter Room 電錶房

Exhaust Fan Room = Exhaust Fan Room 抽氣扇機房

FH = Fire Hydrant 消防栓

Flat Roof = Flat Roof 平台

Flushing Pump Room = Flushing Water Pump Room 沖廁水泵房

HR = Hose Reel 消防喉轆 Kitchen = Kitchen 廚房

Lift = Lift 升降機

Lobby = Lift Lobby 升降機大堂

Lift Machine Room = Lift Machine Room 升降機機房

Living = Living Room 客廳

Master Bedroom = Master Bedroom 主人睡房

PD = Pipe Duct 管道槽

Pipe Duct Room = Pipe Duct Room 管道槽房

Platform = Platform 平台

Potable Pump Room = Potable Water Pump Room 食用水泵房

Refuse = Refuse Storage / Material Recovery Room 垃圾及物料回收房

Roof = Roof 天台

Sink = Sink 洗滌盆

Store = Store 儲物房

Study = Study Room 書房

Tel = Telephone Duct 電話線槽

Top of BW = Top of Bay Window 下層窗台頂

 $U = Up \perp$

UP = Utility Platform 工作平台

UP Above = Utility Platform Above 上層工作平台

Vent = Vent Duct 通風槽

Void = Void 中空

Floor plans of residential properties in the development

發展項目的住宅物業的樓面平面圖

Tower 5 第五座 Roof 天台

